



The Virginia Standards of Learning Project

**HIGH SCHOO** 





A PUBLIC SERVICE OF





Created by: Aaron Hart, Victor Spadaro, Kate Darpino, Rich Wiles Special Contributions: Deedi Brown Design: Jennifer Truong



**Rising New York Road Runners** is the flagship youth program from New York Road Runners. Its mix of fun fitness activities and running is designed to teach kids of all abilities the necessary skills to learn to love physical activity. Everything is free and application for enrollment is open to schools PreK through grade 12 across the US. New York Road Runners serves nearly 600,000 runners of all ages and abilities annually through hundreds of races, community open runs, walks, training sessions, and other running-related programming, with nearly 250,000 youth participating in free fitness programs and events nationally through Rising New York Road Runners.

In partnership with the SUNY Cortland AMP Lab. OPEN is a Public Service Organization supported by <u>US Games</u> and <u>BSN Sports</u>. ©2019

These documents and all of the content provided by OPEN are available to all teachers, coaches and activity leaders without cost or obligation. Please print, copy, and share the content responsibly. The sale of this work by a third party is prohibited in any print or electronic format.

Grade-Level Outcomes for K-12 Physical Education are used under license from SHAPE America. © SHAPE America, 2013, <u>www.shapeamerica.org.</u> All rights reserved.





## MODULE OVERVIEW



According to <u>statista.com</u>, fitness running is one of the most popular physical activities in the United States with almost 56 million people participating in 2017. That number is an increase of approximately 14 million people since 2007. With that in mind, OPEN and the <u>New York Road Runners</u> have teamed up to bring you an outcomes-based approach for preparing your high school students to enjoy a lifetime of fitness running.

)	RESOURCES	FOCUS OUTCOMES & STANDARDS	PAGE
7	Module Overview		1
1	Required Materials List		5
	Activity Plans		
-	[Warm-up 1] RPS Victory Lap	Standard 2	7
)	[Warm-up 2] Around the World RPS	Standard 2	9
)	[Cool-down] Walk/Talk Cool Down	Standard 2	11
)	Double Line Pursuit	Standard 1, 2, 5	13
	1600 Meter Prediction Run	Standard 1, 2, 3, 5	15
~	Uphill Challenge	Standard 1, 4	17
)	Checkpoint Destination	Standard 2	19
Ĩ	Casino Royale	Standard 2, 4, 5	21
1	Renegade Outlaws	Standard 1, 3, 4	23
נ	Vocab Scavenger Hunt	Standard 1, 2	25
-	3K: The One with the Most	Standard 3	27
1	Sample First Lesson Plan		29
141	Academic Language Posters		70 pages
	RPS Dynamic Warm-Up Cards		4 pages
	Checkpoint Pattern Worksheets		4 pages
	Track Meter Interval Signs		8 pages
	Casino Royale Scorecard		1 page
	Scavenger Hunt Academic Language Sheets		30 pages
	Academic Language Sheet Definition Key		1 page
	Scavenger Hunt Score Cards		1 page
	Universal Design Adaptations		1 page
	Heart Rate Zones Chart		1 page
	Perceived Exertion Card		1 page
	Student Assessment Tools		
	Fitness Running Portfolio		12 pages
	Holistic Performance Rubric		1 page
	Academic Language Quiz		1 page
	Movement Concept Self Analysis		1 page
	Self-Efficacy and Social Support Inventory		1 page
	Teacher Self-Evaluation & Reflection Guide		1 page







## MODULE OVERVIEW



#### About New York Road Runners

**<u>Rising New York Road Runners</u>** is the flagship youth program from New York Road Runners. Its mix of fun fitness activities and running is designed to teach kids of all abilities the necessary skills to learn to love physical activity. Everything is free and application for enrollment is open to schools PreK through 12<sup>th</sup> grade across the US. New York Road Runners serves nearly 600,000 runners of all ages and abilities annually through hundreds of races, community open runs, walks, training sessions, and other running-related programming, with nearly 250,000 youth participating in free fitness programs and events nationally through Rising New York Road Runners.

#### Virginia State Standards

- Standard 1 [9.a,f] Demonstrate proficiency and refinement in locomotor, non-locomotor, and manipulative skills through appropriate activities (e.g., outdoor pursuits, fitness activities, dance and rhythmic activities, aquatics, individual performance activities, games and sports [net/wall, striking/fielding, and goal/target]) (a); Demonstrate competency in one or more specialized skills in health-related fitness activities (f).
- Standard 1 [10.a] Demonstrate skill attainment in one or more lifetime activities (a).
- Standard 1 [11/12.a,c] Demonstrate mastery in all basic skills and movement patterns required for the selected activity and the ability to use the skills with consistency in the appropriate setting (a); Demonstrate advanced movement patterns in self-selected movement or activity (c).
- **Standard 2 [9.a]** Explain and apply selected scientific principles, to include physiological (warm-up, cool down, overload, specificity, and progression) and biomechanical (levers, types of muscle contractions, and force) that aid in the improvement of movement skills (a).
- Standard 2 [11/12.a,b,c,d,e,f,g,h] Explain and apply biomechanical and physiological principles that aid in the improvement of skills and performance in specialized movement forms, to include laws of motion, leverage, balance, weight transfer, speed, timing, accuracy, force, cardiac output, maximal oxygen consumption (VO2 max), energy systems (aerobic and anaerobic), heart rate (resting, target, and recovery), caloric cost of activity, muscle contraction, static versus dynamic flexibility, and muscular strength versus muscular endurance (a).
- Standard 3 [9.a,d,f] Demonstrate program-planning skills by assessing and analyzing personal fitness levels, setting goals, devising strategies, making timelines for a personal physical fitness plan, and evaluating the components and progress of the personal fitness plan (a); Explain the relationship between heart rate, training zones, and exercise intensity, to include measures (e.g., heart rate monitors, pedometers, accelerometers) and appropriate training zones to meet exercise and personal fitness goals (d); Calculate resting heart rate, target heart rate, and blood pressure (f).
- **Standard 3 [10.a,c]** Create a fitness and activity plan for the present and a potential plan for the future (postsecondary education, college/career) to address the health-related components of fitness (a); Identify fitness needs to prevent health concerns in the present and into the future (c).
- Standard 3[11/12.a,b,c] Assess individual level of health-related fitness using a variety of appropriate measures (e.g., criterion-reference wellness tests, BMI, Fitnessgram®) and technology (heart-rate monitors) (a); Evaluate and adjust activity levels to meet personal fitness goals (b); Design and critique a personal fitness program, using available technology (e.g., electronic portfolios, tracking applications) and resources, to improve or maintain personal fitness levels in relation to the five components of fitness (c).
- **Standard 4 [9.a,c,e]** Identify and demonstrate proper etiquette, respect for others, integrity, and teamwork while engaging in a variety of activities (a); Apply conflict-resolution skills in physical activity settings (c); Apply communication skills and strategies that promote positive team/group dynamics (e).
- **Standard 4 [10e]** Evaluate opportunities for social interaction and social support in a self-selected physical activity or dance (e).
- Standard 4 [11/12.f] Demonstrate the ability to work cooperatively to accomplish a group goal (f).
- Standard 5 [10.b] Evaluate current activity and intensity levels (b).
- **Standard 5 [11/12.f]** Apply rate of perceived exertion and pacing to a conditioning plan that meets the needs of a self-selected physical activity (f).



**OPENPhysEd.org** 



## MODULE OVERVIEW



Each skill-building activity in this module is meant to be one part of a complete lesson. The authors recommend the following formula for creating a 30- to 45-minute lesson:

Instant Activity / Warm-Up

- + Skill Activity with Debrief
- + Cool-Down Activity
- + Debrief / Portfolio Completion

5–10 minutes 15–25 minutes 5 minutes 5 minutes

**Important:** Suggestions are what they say they are — <u>suggestions</u>. All OPEN materials are offered in MS Word format so that you can easily modify our suggestions to meet the needs of your students.

#### ASSESSMENT

Five types of assessment are provided as a part of this module. However, there are many different ways for teachers and students to assess and evaluate student learning and skill development.

#### **Fitness Running Portfolio**

This journal-style portfolio provides one work page for every lesson, with a focus on helping students understand and process the concepts of physiological response, movement skill refinement, and social and emotional learning.

#### **Holistic Performance Rubric**

The holistic rubric can be used as both a formative and summative assessment within the module. Providing students with the rubric's criteria early in the module will allow for discussion and formative evaluation throughout activities and lessons.

#### Academic Language Quiz

One short quiz is provided to help evaluate student retention of a small sample of academic language vocabulary words. If many students miss a question covering a specific word, review that word, its meaning, and proper context in future lessons.

#### **Movement Concept Self Analysis**

The SHAPE America outcomes call for students to be able to "use movement concepts and principles (e.g., force, motion, rotation) to analyze and improve performance of self and/or others in a selected skill (S2.H2.L1)." This self-analysis provides a simple framework in order to prompt students to formally document how critical concepts apply to skill performance and improvement.

#### Self-Efficacy and Social Support Inventory

As students enter high school and beyond, self-efficacy and social support systems play a role in regular participation in health-enhancing physical activity. This short inventory is designed to provide formative feedback on student development, as well as inform curriculum and planning decisions to physical educators based on content relevancy to the students being served.





## MODULE OVERVIEW

<b>NAN</b>	Lesson	Skill Activity	Suggested Academic Language	
<b>BLOCK PLAN</b>	1	RPS Warm-Up, Double <b>Line Pursuit</b> , Walk/Jog Cool Down	Aerobic, Anaerobic, Cardiorespiratory Endurance, Comfortable, Dynamic Warm-Up, Pace, Perceived Exertion, Stamina, Stride	
	2	RPS Warm-Up, <b>1600M Prediction Run</b> , Walk/Jog Cool Down	5K Race, Action Item, Challenge, Desire, Health- Related Fitness, Pace, Perceived Exertion, SMART Goal, Social Support	
SUGGESTED	3	RPS Warm-Up, <b>Uphill Challenge</b> , Walk/Jog Cool Down	Aerobic Capacity, Agility, Arm Swing, Balance, Positive Language, Posture, Refine	
GES	4	RPS Warm-Up, <b>Checkpoint Destination</b> , Walk/Jog Cool Down	100M, 200M, 400M, 800M, Dehydration, Electrolytes, Heart Rate Zone, Hydration, Lactate Threshold, Lactic Acid, Perseverance, Target Heart Rate, Water	
SUG	5	RPS Warm-Up, <b>Casino Royale</b> , Walk/Jog Cool Down	Fitness Plan, Heart Rate, Heart Rate Monitor, Intensity, Pace, Target Heart Rate Zone	
	6	RPS Warm-Up, <b>Renegade Outlaws</b> , Walk/Jog Cool Down	Encourage, Health Benefits, Heart Rate Recovery, Mindfulness, Personal Fitness, Positive Language, Technique	
	7	RPS Warm-Up, <b>Vocab Scavenger Hunt</b> , Walk/Jog Cool Down	Encourage, Personal Fitness, Positive Language, Social Interaction, Social Support, Target Heart Rate, Technique	
	8	RPS Warm-Up, <b>1600M Prediction Run,</b> Walk/Jog Cool Down	Challenge, Desire, Fitness Portfolio, 5K Race, Pace, Perceived Exertion	
	9	RPS Warm-Up, <b>3K: The One w/the Most</b> , Walk/Jog Cool Down	3K Race, 5K Race, Competency, Cool-Down, Fitness Portfolio, Health Benefits, Performance, Refine	

R





## **FITNESS RUNNING** (MATERIALS LIST)

**TOOLS FOR LEARNING** 



QTY	NAME	CODE	US Games USGAMES.COM
24	Polar M200 Wrist Based HRM & Running Watch	1399697	Link to e-Store
12	Large Cones	1245875	Link to e-Store
4	Stopwatches	1376385	Link to e-Store
48	Bean Bags (or Tennis Balls)	1064179	Link to e-Store
6	Foam Dice	1135589	Link to e-Store
12	Task Tents	1389878	Link to e-Store
5	Decks of Playing Cards	3065	Link to e-Store
8	Plastic Buckets	1393491	Link to e-Store
12	Low Profile Cones	1255690	Link to e-Store
1	Pen/Pencil per Student		
			<b>OPENPhysEd.org</b>
	Fitness Portfolios		OPENPhysEd.org
	Various Assessments		OPENPhysEd.org
	Academic Language Posters		OPENPhysEd.org
	Printable Activity Resources (see activity plans)		OPENPhysEd.org

**Note on Heart Rate Monitors:** When purchasing heart rate monitors, it's okay to start with a small number (even 1 or 2) and gradually build your inventory when funds become available. Students may also have their own smartwatch devices. If you don't have enough for the entire class, rotate the HRMs each lesson and pair students as they analyze each other's' heart rate data. Our recommendation for this module is the Polar M200 because it is a watch commonly worn by runners. However, the Polar A370 is also a great choice.





















## **RPS VICTORY LAP (WARM-UP)**



- **Skill:** I will demonstrate proper exercise form, focusing on warming up my muscles.
- **Cognitive:** I will discuss why it's important to warm up my muscles before participating in vigorous physical activity.
- Fitness: I will remain actively engaged.
- **Personal & Social Responsibility:** I will follow the protocols and etiquette of physical education class.

## ACTIVITY SET-UP & PROCEDURE

#### Equipment:

- 4 large cones
- 4 task tents
- 4 Dynamic Warm-Up Exercise Posters

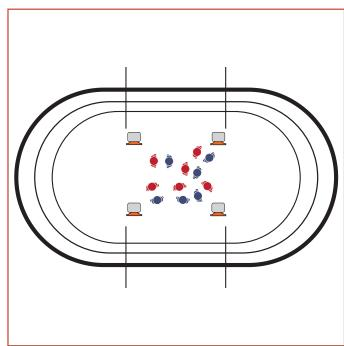
#### Set-Up:

- 1. Using 4 large cones, create a medium square activity area on the infield of the track.
- 2. Place task tents on the cones with exercise posters displayed.
- **3.** Students begin the activity scattered inside the cones.

## TEACHING CUES

**HIGH SCHOOL** 

- Focus on Form
- Move Safely
- Have Fun



#### Activity Procedures:

- 1. Today we will play RPS Victory Lap as our dynamic warm-up.
- 2. The object of RPS Victory Lap is to do as many victory laps as you can during our 5-minute warm-up.
- 3. On the start signal, find any partner. Play a game of RPS. The winner of the game will jog to a cone, read the first warm-up task, and then perform that task to the next card. Repeat until you complete a lap and then re-enter the game and find a new partner.
- 4. If you do not win a round of RPS, quickly find a new partner and try again.

#### Standards & Outcomes:

**Standard 2 [9.a]** Explain and apply selected scientific principles, to include physiological (warm-up, cool down, overload, specificity, and progression) and biomechanical (levers, types of muscle contractions, and force) that aid in the improvement of movement skills (a).

EW YORK





















### AROUND THE WORLD RPS (WARM-UP)

## STUDENT TARGETS

- **Skill:** I will demonstrate proper exercise form, focusing on warming up my muscles.
- **Cognitive:** I will discuss why it's important to warm up my muscles before participating in vigorous physical activity.
- Fitness: I will remain actively engaged.
- **Personal & Social Responsibility:** I will follow the protocols and etiquette of physical education class.

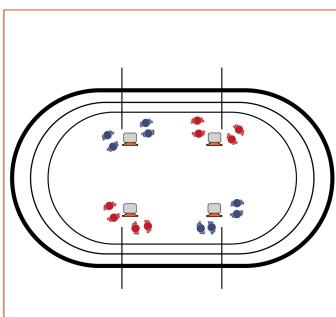
## ACTIVITY SET-UP & PROCEDURE

#### Equipment:

- 4 large cones
- 4 task tents
- 4 Dynamic Warm-Up Exercise Posters

#### Set-Up:

- **1.** Using 4 large cones, create a medium square activity area on the infield of the track.
- 2. Place task tents on the cones with exercise posters displayed.
- **3.** Divide the students into 4 even groups. Each group at a cone.



TEACHING CUES

Focus on Form

Move Safely

Have Fun

#### **Activity Procedures:**

- 1. Today we will play Around the World RPS as our dynamic warm-up.
- 2. The object of Around the World RPS is to move "around the world" from cone to cone as many times as possible during our 5-minute warm-up.
- 3. On the start signal, find any partner at your cone. Play a game of RPS. The winner of the game will perform the warm-up exercise on the card as they move to the next cone. The player who didn't won will stay, find a new partner, and then play again.
- **4.** Continue until you hear the stop signal.

#### Standards & Outcomes:

**Standard 2 [9.a]** Explain and apply selected scientific principles, to include physiological (warm-up, cool down, overload, specificity, and progression) and biomechanical (levers, types of muscle contractions, and force) that aid in the improvement of movement skills (a).





















## WALK/TALK (COOL DOWN)



- **Skill:** I will practice mindful breathing techniques while cooling down my heart and muscles.
- **Cognitive:** I will talk with my walking partners while cooling down my body.
- Fitness: I will discuss the importance of cooling down.
- **Personal & Social Responsibility:** I will follow the rules and etiquette of physical education class.

## TEACHING CUES

- Breathe Mindfully for 200M
- Talk with Partners for 200M
- Walk with Balance & Posture

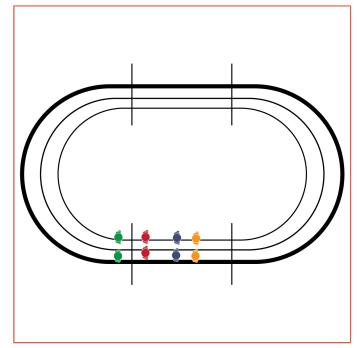


#### Equipment:

None

#### Set-Up:

1. Students in pairs or small discussion groups.



#### **Activity Procedures:**

- 1. It's time to cool down our hearts and muscles by walking one 400M lap.
- 2. For 200M, walk silently and focus on mindful breathing to help your heart rate decrease.
- **3.** For the second 200M, talk to your partners about 1 of the academic language vocabulary words introduced in today's lesson.

#### Standards & Outcomes:

**Standard 2 [9.a]** Explain and apply selected scientific principles, to include physiological (warm-up, cool down, overload, specificity, and progression) and biomechanical (levers, types of muscle contractions, and force) that aid in the improvement of movement skills (a).



















## DOUBLE LINE PURSUIT

## STUDENT TARGETS

- **Skill:** I will demonstrate proper running form, focusing on pace and stride.
- Cognitive: I will discuss the importance of pacing.
- **Fitness:** I will find a comfortable pace that allows me to remain actively engaged during this activity.
- **Personal & Social Responsibility:** I will communicate with my team to determine and hold a pace that everyone can maintain.

## ACTIVITY SET-UP & PROCEDURE

#### Equipment:

- 4 large cones
- Running Form 101 Videos
- 1 Fitness Running Portfolio for each student

#### Set-Up:

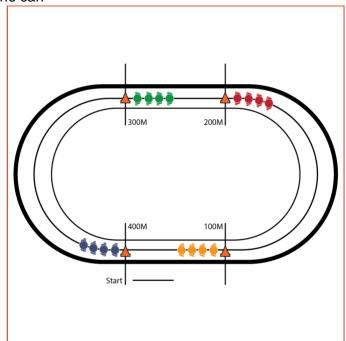
- 1. Place a cone at each 100M mark on the track.
- **2.** Divide students into groups of 4, each group in a single-file line behind a cone.

## TEACHING CUES

- Run Tall
- Head Up (Chin Parallel to Ground)

HIGH SCHOOL

Lean Into Your Run



#### Activity Procedures:

- 1. Today we will begin a training program meant to help us prepare for a 5K community running event. Our plan will focus on running form, pace, and balancing nutrition with training. We'll look at our Fitness Running Portfolios at the end of today's lesson. It is a resource that will guide us through our training.
- 2. The object of Double Line Pursuit is to move each of your teammates (1 at a time) from your line to the line in front of you until your entire team is back together again. It will be important to work with your teammates to find a comfortable pace that everyone can maintain throughout the entire activity.
- 3. When you hear the start signal, begin running together at a steady pace. When your team gets to the next cone, the 1<sup>st</sup> person in each line will increase their pace in order to catch up to the line in front of them. The rest of the team will maintain a comfortable pace.
- 4. As soon as the next person in your line sees that your teammate has reached the team in front of yours, they will increase their pace to move to that line as well.
- 5. Continue this pattern until all teams are back together in your original lines.


#### Grade Level Progression:

L1: Maintain a steady pace with your team members. When it's your turn to move to the next group, find a pace that's faster than that of your team but still allows you to maintain a steady breath.

L2: Challenge by choice: Increase your pace as you see fit in order to catch up to the line in front of you. Remember to control your breathing.









**DOUBLE LINE PURSUIT** 

UNIVERSAL DESIGN ADAPTATIONS	<ul> <li>Prompt students to walk. Focus on arm and leg movements.</li> </ul>
ACADEMIC LANGUAGE	Aerobic, Anaerobic, Cardiorespiratory Endurance, Comfortable, Pace, Stamina, Stride
STANDARDS & OUTCOMES ADDRESSED	<ul> <li>Standard 1 [9.a,f] Demonstrate proficiency and refinement in locomotor, non-locomotor, and manipulative skills through appropriate activities (e.g., outdoor pursuits, fitness activities, dance and rhythmic activities, aquatics, individual performance activities, games and sports [net/wall, striking/fielding, and goal/target]) (a); Demonstrate competency in one or more specialized skills in health-related fitness activities (f).</li> <li>Standard 1 [10.a] Demonstrate skill attainment in one or more lifetime activities (a).</li> <li>Standard 1 [11/12.a,c] Demonstrate mastery in all basic skills and movement patterns required for the selected activity and the ability to use the skills with consistency in the appropriate setting (a); Demonstrate advanced movement patterns in self-selected movement or activity (c).</li> <li>Standard 2 [11/12.a,b,c,d,e,f,g,h] Explain and apply biomechanical and physiological principles that aid in the improvement of skills and performance in specialized movement forms, to include laws of motion, leverage, balance, weight transfer, speed, timing, accuracy, force, cardiac output, maximal oxygen consumption (VO2 max), energy systems (aerobic and anaerobic), heart rate (resting, target, and recovery), caloric cost of activity, muscle contraction, static versus dynamic flexibility, and muscular strength versus muscular endurance (a).</li> <li>Standard 5 [11/12.f] Apply rate of perceived exertion and pacing to a conditioning plan that meets the needs of a self-selected physical activity (f).</li> </ul>
DEBRIEF QUESTIONS	<ul> <li>DOK 1: What would you include on a list about pace?</li> <li>DOK 2: How did the pace of the line runners affect the lead runner's ability to catch the line ahead of them?</li> <li>DOK 3: How is pace related to race distance? Give details to support your answer for a variety of distances.</li> </ul>
TEACHING STRATEGY FOCUS	Help students identify critical content. The authors of this module have referenced High School development resources provided by the New York Road Runners (LINK HERE). This video series, combined with the SHAPE America Grade-Level Outcomes, identifies the skills and concepts that students and teachers should focus on when learning about and improving overall fitness running performance. Please review all of the NYRR videos and resources during your module planning process and make adjustments based on your students' prior knowledge and experience.







TOOLS FOR LEARNING

**FITNESS RUNNING** 

### STUDENT TARGETS

- **Skill:** I will adjust my pacing based on cues and feedback from my body.
- **Cognitive:** I will create a plan to improve my 1-mile run time.
- Fitness: I will discuss perceived exertion and how it relates to my run performance.
- **Personal & Social Responsibility:** I will focus on my goals and embrace the challenge of improving my run time.

## ACTIVITY SET-UP & PROCEDURE

#### Equipment:

- 1 stopwatch
- 1 Prediction Run Improvement Plan (in portfolio) per student
- Pens/Pencils

#### Set-Up:

- 1. Pair students, each pair with a pencil and 2 Prediction Run Improvement Plans.
- 2. Send 1 student to the starting line, ready to run. The other student should have a pencil and Prediction Run Improvement Plan at the finish.

#### Watch These NYRR Videos:

- <u>Time Trials</u>
- Pacing Video Series

#### Activity Procedures:

- 1. Today we'll complete a 1600 Meter Prediction Run. We'll complete this run again in 2 weeks and work toward the goal of improving today's time.
- 2. The object of the activity is to accurately predict and then record how fast you run 1600M. Setting a challenging but realistic pace to complete the full 1600M run will be critical to your success.
- 3. Write your name and prediction on your Prediction Run Improvement Plan. Your partner will listen for and record your time when you cross the finish line. Then you'll switch roles with your partner and record her/his time. When both pairs are finished, the class will take time to discuss and then set goals and create plans for improvement. We will complete this run again in a few weeks to see if you can beat the personal best time that you establish today.

#### Grade Level Progression:

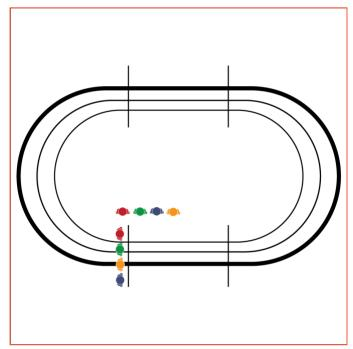
- L1: Complete the activity as described above.
- L2: Allow students to choose their level of challenge: 400M, 1600M, or 3K.

## TEACHING CUES

- Set a Challenging Pace
- Focus on Form and Breathing

HIGH SCHOOL

• Give Your Best Effort









#### **1600 METER PREDICTION RUN**

UNIVERSAL DESIGN ADAPTATIONS	<ul> <li>Shorten the distance of the run.</li> <li>Students run the event as a relay with 2–4 teammates working together.</li> </ul>	
ACADEMIC LANGUAGE	Challenge, Desire, Fitness Portfolio, 5K Race, Pace, Perceived Exertion	
STANDARDS & OUTCOMES ADDRESSED	<ul> <li>Standard 1 [10.a] Demonstrate skill attainment in one or more lifetime activities (a).</li> <li>Standard 2 [11/12.a,b,c,d,e,f,g,h] Explain and apply biomechanical and physiological principles that aid in the improvement of skills and performance in specialized movement forms, to include laws of motion, leverage, balance, weight transfer, speed, timing, accuracy, force, cardiac output, maximal oxygen consumption (VO2 max), energy systems (aerobic and anaerobic), heart rate (resting, target, and recovery), caloric cost of activity, muscle contraction, static versus dynamic flexibility, and muscular strength versus muscular endurance (a).</li> <li>Standard 3 [10.a,c] Create a fitness and activity plan for the present and a potential plan for the future (postsecondary education, college/career) to address the health-related components of fitness (a); Identify fitness needs to prevent health concerns in the present and into the future (c).</li> <li>Standard 3[11/12.a,b,c] Assess individual level of health-related fitness using a variety of appropriate measures (e.g., criterion-reference wellness tests, BMI, Fitnessgram®) and technology (heart-rate monitors) (a); Evaluate and adjust activity levels to meet personal fitness goals (b); Design and critique a personal fitness program, using available technology (e.g., electronic portfolios, tracking applications) and resources, to improve or maintain personal fitness levels in relation to the five components of fitness (c).</li> <li>Standard 5 [11/12.f] Apply rate of perceived exertion and pacing to a conditioning plan that meets the needs of a self-selected physical activity (f).</li> </ul>	
DEBRIEF QUESTIONS	<ul> <li>DOK 1: What is perceived exertion?</li> <li>DOK 2: How did perceived exertion affect your pace?</li> <li>DOK 3: How is perceived exertion related to your improvement plan and goal?</li> <li>DOK 4: Identify areas of opportunity and design a plan for personal improvement.</li> </ul>	
TEACHING STRATEGY FOCUS	Help students process content. By providing students with the time and guidance needed to complete an improvement plan, you're setting the expectation that students will work with and elaborate on fitness running content that is relevant to their own experiences and applicable to their own health. Be sure you schedule enough time for students to think about their work, ask questions, and revise their thinking.	



**OPENPhysEd.org** 



А





## UPHILL CHALLENGE

STUDENT TARGETS

- Skill: I will demonstrate proper arm movements.
- **Cognitive:** I will discuss the importance of a proper arm swing as it relates to running form.
- **Fitness:** I will maintain good posture and balance while running uphill or up the stairs.
- **Personal & Social Responsibility:** I will use positive language to actively encourage my peers.

## ACTIVITY SET-UP & PROCEDURE

#### Equipment:

- 2 tennis balls or bean bags per student
- 6 large cones
- Moderate hill (or safe, stable, and wide bleacher steps)
- Uphill Challenge Video
- 1 Fitness Running Portfolio for each student

#### Set-Up:

- 1. Place 2 cones at the bottom of the hill to mark the starting line, 2 cones at the top to mark the finish line, and 2 cones in the middle to mark the halfway point.
- 2. Arrange students into single-file lines at the bottom of the hill, each student with 2 tennis balls or bean bags.

#### **Activity Procedures:**

- 1. Today's activity is called Uphill Challenge, and it will help us practice proper running form, especially arm swing and power. The object of the activity is to run to the top of the hill (or stairs) without dropping the tennis balls (or bean bags) balanced on your palms.
- 2. When you hear the start signal, the first person in each line will run up the hill with the equipment balanced on the palm of each hand. Then they will move to the outside of the running lanes and walk safely back down.
- 3. When the first group gets halfway to the top of the hill, the next group will begin to run. Continue this pattern until you hear the stop signal.
- 4. Do not grip the equipment; the object is to balance it on the flat surface of your palm.
- 5. After a 2 or 3 runs, have students set the equipment to the side. Demonstrate proper running form (both arms and legs), and then have students run up the hill without the equipment.

NEW YORK ROAD RUNNERS

#### Grade Level Progression:

L1: Use a flat surface or moderate hill with a focus on arm movement.

L2: Use a steep hill.

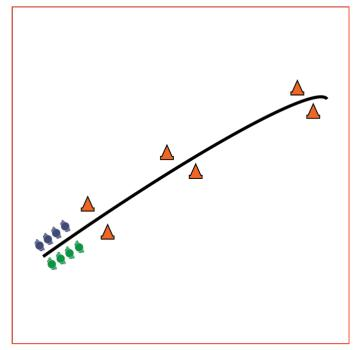




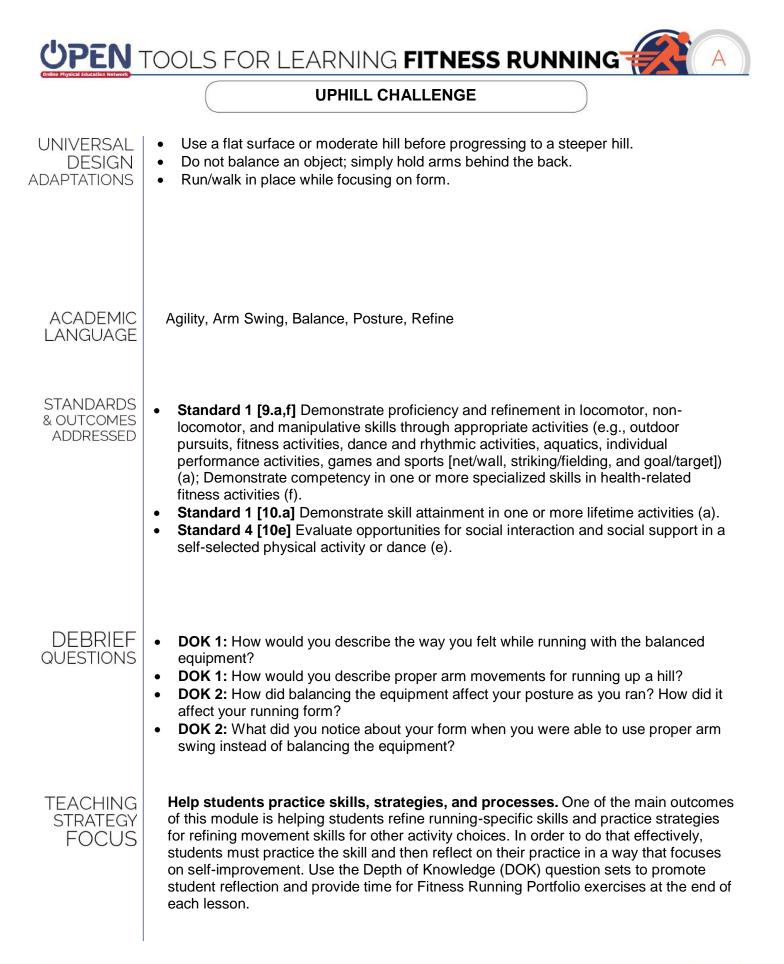
## TEACHING CUES

- Maintain Good Posture
- Drive Arms Powerfully
- Elbows Bent Swing at Shoulder
- Arms Front to Back
- Shoulders and Hands Relaxed

HIGH SCHOOL













## CHECKPOINT DESTINATION



## STUDENT TARGETS

- Skill: I will demonstrate proper form and steady pacing while running.
- Cognitive: I will discuss the heart's role in aerobic capacity.
- Fitness: I will record pacing and aerobic intensity with my aroup.
- Personal & Social Responsibility: I will work cooperatively with group members to maintain a pace we can run at together.

## **ACTIVITY SET-UP & PROCEDURE**

#### Equipment:

- 5 large cones
- 5 task tents
- 4 Checkpoint Pattern Worksheets
- Track Meter Interval Signs •
- 4 stopwatches •
- 1 Fitness Running Portfolio for each student •
- Set-Up:
- 1. Set up cones at a starting point and checkpoints 100M. 200M. 400M. and 800M away.
- 2. Give each team a Checkpoint Pattern Worksheet and place pencils in task tents with Interval Signs.
- 3. Place a stopwatch at each checkpoint.
- 4. Split students into 4 groups, all groups together at the starting point.

#### **Activity Procedures:**

- 1. Today's activity is called Checkpoint Destination.
- 2. The object of the activity is to make your way to each checkpoint, record your heart rate, and then work as a group to correctly answer the guestions on the worksheets.
- 3. Each group will be assigned a checkpoint pattern and run to a different check point. Give students a short time to decide as a group on a comfortable pace for each distance and a communication strategy for modifying the pace, if necessary, during the run.
- 4. When you hear the start signal, jog to the first assigned checkpoint together. On your worksheets, record your heart rates and then answer the question corresponding to that check point. When you're finished, jog back to the start point, discuss your pace for the next checkpoint, and continue.
- 5. Continue until all groups have visited all checkpoints.

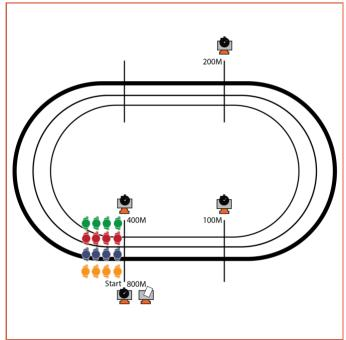
#### Grade Level Progression:

L1: Complete the activity as described above.

L2: Calculate target heart rate zones for the activity. Use heart rate monitors to self-monitor intensity and adjust pacing accordingly.

## **TEACHING CUES**

- Groups Stay Together
- Adjust the Pace
- Focus on Form









#### **CHECKPOINT DESTINATION**

UNIVERSAL DESIGN ADAPTATIONS	<ul> <li>Shorten the distance to each checkpoint.</li> <li>Place a teammate at each checkpoint. 1–2 students run from checkpoint to checkpoint, while the other teammates complete exercises at each point, waiting for their teammates to arrive and answer questions.</li> </ul>
ACADEMIC LANGUAGE	100M, 200M, 400M, 800M, Dehydration, Electrolytes, Hydration, Lactate Threshold, Lactic Acid, Water
STANDARDS & OUTCOMES ADDRESSED	<ul> <li>Standard 2 [9.a] Explain and apply selected scientific principles, to include physiological (warm-up, cool down, overload, specificity, and progression) and biomechanical (levers, types of muscle contractions, and force) that aid in the improvement of movement skills (a).</li> <li>Standard 2 [11/12.a,b,c,d,e,f,g,h] Explain and apply biomechanical and physiological principles that aid in the improvement of skills and performance in specialized movement forms, to include laws of motion, leverage, balance, weight transfer, speed, timing, accuracy, force, cardiac output, maximal oxygen consumption (VO2 max), energy systems (aerobic and anaerobic), heart rate (resting, target, and recovery), caloric cost of activity, muscle contraction, static versus dynamic flexibility, and muscular strength versus muscular endurance (a).</li> </ul>
DEBRIEF QUESTIONS	<ul> <li>DOK 1: What is aerobic capacity?</li> <li>DOK 2: What do you know about training to improve aerobic capacity?</li> <li>DOK 3: How is pacing related to aerobic capacity?</li> </ul>
TEACHING STRATEGY FOCUS	<b>Help students process content.</b> This activity is rich with opportunities to teach students about the importance of aerobic fitness and strategies for training to improve their aerobic capacity. Use the debrief questions above to help students process the terminology and concepts behind what they're feeling physiologically during their running practice.



P

**OPENPhysEd.org** 



А





## **CASINO ROYALE**

HIGH SCHOOL

### STUDENT TARGETS

- Skill: I will adjust my pacing to maintain a target heart rate.
- **Cognitive:** I will calculate, track, and adjust my heart rate using a heart rate monitor.
- **Fitness:** I will improve my aerobic capacity by maintaining my target heart rate.
- **Personal & Social Responsibility:** I will discuss the health benefits of fitness running.

## TEACHING CUES

- Focus on Form
- Adjust Speed and Effort
- Stay Controlled and Consistent

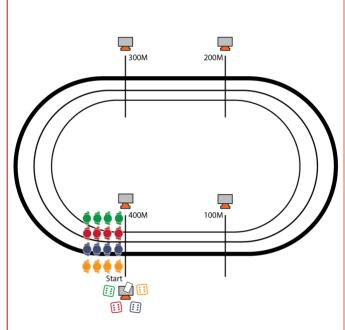
## ACTIVITY SET-UP & PROCEDURE

#### Equipment:

- 1 die per team
- 7 cones with task tents
- Track Meter Interval Signs
- 1 Casino Royale Scorecard per team
- 1 Fitness Running Portfolio for each student

#### Set-Up:

- 1. Place cones/task tents and meter-marker signs at each 100M interval.
- **2.** Create teams of 3–6 students.
- **3.** Give each team a die and a scorecard.



#### Activity Procedures:

- 1. Today's activity is called Casino Royal.
- 2. The object of the activity is to collect the greatest number of points as a group. Every 100M interval your group runs is worth 100 points.
- **3.** When you hear the start signal, 1 person from your group will roll the die and then run that number multiplied by 100M. For example, if you roll a 4, run 400M. This will earn your group 400 points.
- 4. As soon as that group member begins running, the next person in your group will roll the die and take a turn. Continue rotating group members, 1 after the other, until you hear the stop signal. When you've finished your running interval, jog at a slow pace back to the starting line, record your score, and then roll again.

5. Continue rolling the die quickly so that all group members are running at the same time.

#### Grade Level Progression:

L1: Each teammate will earn 1,000 heart rate points for working in their target zones for more than 50% of the activity time (Heart Health Zone 120–180 BPM).

**L2:** Adjust pace to work at the low end of the target zone for 300M–600M intervals, and at the high end of the zone for 100M–200M intervals.









#### **CASINO ROYALE**

UNIVERSAL DESIGN ADAPTATIONS	<ul> <li>Roll odds/evens, with odd numbers representing a 100M run and the even numbers representing a 200M run. As students progress, make these distances longer.</li> </ul>
ACADEMIC LANGUAGE	Fitness Plan, Heart Rate, Heart Rate Monitor, Intensity, Pace, Target Heart Rate Zone
STANDARDS & OUTCOMES ADDRESSED	<ul> <li>Standard 2 [11/12.a,b,c,d,e,f,g,h] Explain and apply biomechanical and physiological principles that aid in the improvement of skills and performance in specialized movement forms, to include laws of motion, leverage, balance, weight transfer, speed, timing, accuracy, force, cardiac output, maximal oxygen consumption (VO2 max), energy systems (aerobic and anaerobic), heart rate (resting, target, and recovery), caloric cost of activity, muscle contraction, static versus dynamic flexibility, and muscular strength versus muscular endurance (a).</li> <li>Standard 4 [10e] Evaluate opportunities for social interaction and social support in a self-selected physical activity or dance (e).</li> <li>Standard 4 [11/12.f] Demonstrate the ability to work cooperatively to accomplish a group goal (f).</li> <li>Standard 5 [10.b] Evaluate current activity and intensity levels (b).</li> </ul>
DEBRIEF QUESTIONS	<ul> <li>DOK 1: What would you include on a list about pace?</li> <li>DOK 2: How does pace affect heart rate?</li> <li>DOK 3: What facts would you select to support the importance of pacing when participating in a 5K fitness running event?</li> <li>DOK 1: Can you remember the cues for running?</li> <li>DOK 2: How does running form affect exercise intensity?</li> <li>DOK 3: How is form related to maintaining running pace?</li> </ul>
TEACHING STRATEGY FOCUS	Help students elaborate on content. Simply defining pace, form, and intensity should be easy for students. Guide them through the process of elaborating on how these concepts are related and how they impact their running performance. This knowledge can help students understand and work toward improving their form and using a more mindful approach to pacing.



**OPENPhysEd.org** 



А





## **RENEGADE OUTLAWS**

HIGH SCHOOL

## STUDENT TARGETS

- Skill: I will demonstrate proper running technique.
- **Cognitive:** I will use breathing strategies for mindfully decreasing my heart rate during rest intervals.
- **Fitness:** I will discuss heart rate recovery as it relates to my personal fitness.
- **Personal & Social Responsibility:** I will use positive language and communication to encourage my teammates.

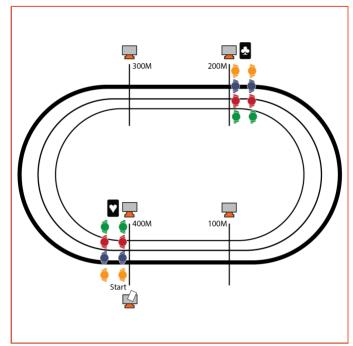
## ACTIVITY SET-UP & PROCEDURE

#### Equipment:

- 2–4 decks of playing cards
- 1 Fitness Running Portfolio for each student

#### Set-Up:

- 1. Split the class into teams of 3. Give each teammate a number from 1 to 3.
- 2. Send teammates 1 and 3 to the starting line. Send teammate 2 to the 200M mark.
- **3.** Place 1 stack of cards at the 200M mark and 1 at the starting line.



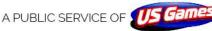
#### **Activity Procedures:**

- 1. Today's activity is called Renegade Outlaws. The object of the activity is to score points by collecting as many playing cards as possible from each interval mark. Your team receives points based on the card you draw (3s are worth 3 pts, 10s worth 10 pts, Queens worth 12 pts, etc.).
- 2. When you hear the start signal, runner 1 will take off from the starting line and run to the 200M mark. S/he will stop there to collect a card and rest.
- **3.** As soon as runner 1 reaches the 200M mark, runner 2 will run from the 200M mark to the starting line, collect a card, and rest. At this point, runner 3 will run to the 200M mark where runner 1 is waiting.
- 4. Continue running and collecting cards in this pattern until you hear the stop signal. At that time your team will add up the points from all of your cards.

#### Grade Level Progression:

L1: Run at a moderate pace, focusing on form rather than speed.

**L2:** Run at a more vigorous pace and add an additional member per team. During each round, designate 1 teammate as the form coach, analyzing form and providing feedback to teammates.







- Form
- Pace
- Teamwork





#### **RENEGADE OUTLAWS**

UNIVERSAL DESIGN ADAPTATIONS	• Split students into groups of 5. 2 students will start at the starting line, 1 at the 100M mark, 1 at the 200M mark, and 1 at the 300M mark. Students will run shorter distances with similar amounts of rest.		
ACADEMIC LANGUAGE	Encourage, Heart Rate Recovery, Mindfulness, Personal Fitness, Positive Language, Technique		
STANDARDS & OUTCOMES ADDRESSED	<ul> <li>Standard 1 [10.a] Demonstrate skill attainment in one or more lifetime activities (a).</li> <li>Standard 1 [11/12.a,c] Demonstrate mastery in all basic skills and movement patterns required for the selected activity and the ability to use the skills with consistency in the appropriate setting (a); Demonstrate advanced movement patterns in self-selected movement or activity (c).</li> <li>Standard 3 [10.a,c] Create a fitness and activity plan for the present and a potential plan for the future (postsecondary education, college/career) to address the health-related components of fitness (a); Identify fitness needs to prevent health concerns in the present and into the future (c).</li> <li>Standard 4 [10e] Evaluate opportunities for social interaction and social support in a self-selected physical activity or dance (e).</li> <li>Standard 4 [11/12.f] Demonstrate the ability to work cooperatively to accomplish a group goal (f).</li> </ul>		
DEBRIEF QUESTIONS	<ul> <li>DOK 1: What do you know about heart rate recovery? How is it calculated?</li> <li>DOK 2: How did your breathing affect your heart rate recovery?</li> <li>DOK 3: Can you formulate a theory for why controlled breathing can affect heart rate recovery? How would you test this theory?</li> <li>DOK 4: Let's design and conduct an experiment to help examine our theories about breathing's effect on heart rate recovery.</li> </ul>		
TEACHING STRATEGY FOCUS	Help students record and represent knowledge. Take one lesson to allow students to complete DOK 4 above. Begin the process with only a blank sheet of paper, pencil, and ideas. Push students to design the entire experiment, including data collection and reporting design. This process will give students an opportunity to focus on their own personal physiological response to exercise while analyzing the feedback that their body is providing.		





А





## **VOCAB SCAVENGER HUNT**



## STUDENT TARGETS

- Skill: I will demonstrate proper running technique.
- **Cognitive:** I will identify and utilize the academic language of running.
- Fitness: I will calculate target HR and adjust my pacing to work within a target zone.
- **Personal & Social Responsibility:** I will support my teammates with positive language.

## ACTIVITY SET-UP & PROCEDURE

#### Equipment:

- 8 buckets
- 1 low-profile cone per team
- Scavenger Hunt Academic Language Sheets
- Academic Language Sheet Definition Key
- Scavenger Hunt Score Card
- 1 Fitness Running Portfolio for each student

#### Set-Up:

- 1. Place buckets upside-down at various locations around the infield of the track. The greater the distance between buckets, the more vigorous the workout.
- 2. Place 1 Scavenger Hunt Academic Language Sheet under each bucket.
- 3. Place cones around the perimeter of the track.
- 4. Create teams of 2–4 students, each at a cone.

#### Activity Procedures:

- 1. Today we will be doing a scavenger hunt.
- 2. The object of the activity is to earn the most points as a team by quickly finding the academic language word that matches the definition that I read.
- **3.** I will read a definition and then say, "GO!" Then 1 of your teammates will run out and flip over buckets to search for the academic language word that matches the definition that I read. Be sure to replace the bucket after you see what's under it.
- **4.** As soon as you've found the word, remember the card number you found it on, run back to your team, and record the card number on your team's score card.
- 5. We'll check answers when all teams are back. The 1<sup>st</sup> team to return with a correct answer receives 5 points; the 2<sup>nd</sup> receives 4 points; the 3<sup>rd</sup> will receive 3 points. We'll continue for 6 rounds before totaling our team's final score.

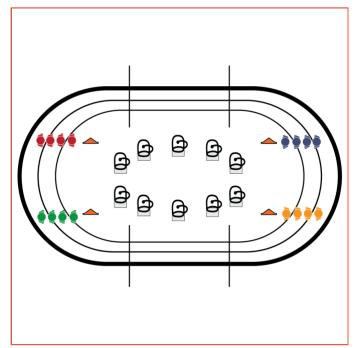
#### Grade Level Progression:

L1: Play the activity as described above.

L2: Give bonus heart rate points to teams who are able to adjust their pacing and maintain their HRs within the target zone.

## TEACHING CUES

- Pace
- Eyes Up
- Arm and Leg Opposition









#### **VOCAB SCAVENGER HUNT**

UNIVERSAL DESIGN ADAPTATIONS	<ul> <li>Decrease the distance between cones and buckets.</li> <li>Allow 2 teammates to go out and look at the same time.</li> </ul>
ACADEMIC LANGUAGE	Encourage, Personal Fitness, Positive Language, Social Interaction, Social Support, Target Heart Rate, Technique
STANDARDS & OUTCOMES ADDRESSED	<ul> <li>Standard 1 [9.a,f] Demonstrate proficiency and refinement in locomotor, non-locomotor, and manipulative skills through appropriate activities (e.g., outdoor pursuits, fitness activities, dance and rhythmic activities, aquatics, individual performance activities, games and sports [net/wall, striking/fielding, and goal/target]) (a); Demonstrate competency in one or more specialized skills in health-related fitness activities (f).</li> <li>Standard 1 [10.a] Demonstrate skill attainment in one or more lifetime activities (a).</li> <li>Standard 1 [11/12.a,c] Demonstrate mastery in all basic skills and movement patterns required for the selected activity and the ability to use the skills with consistency in the appropriate setting (a); Demonstrate advanced movement patterns in self-selected movement or activity (c).</li> <li>Standard 2 [11/12.a,b,c,d,e,f,g,h] Explain and apply biomechanical and physiological principles that aid in the improvement of skills and performance in specialized movement forms, to include laws of motion, leverage, balance, weight transfer, speed, timing, accuracy, force, cardiac output, maximal oxygen consumption (VO2 max), energy systems (aerobic and anaerobic), heart rate (resting, target, and recovery), caloric cost of activity, muscle contraction, static versus dynamic flexibility, and muscular strength versus muscular endurance (a).</li> </ul>
DEBRIEF QUESTIONS	<ul> <li>DOK 1: What is target heart rate?</li> <li>DOK 2: What do you know about target heart rate zones?</li> <li>DOK 3: How is target heart rate related to personal fitness and personal fitness planning?</li> <li>DOK 1: What would you include on a list about social support?</li> </ul>
	<ul> <li>DOK 2: How would you summarize your role in providing social support to others?</li> <li>DOK 3: How is social support related to physical activity and personal fitness?</li> </ul>
TEACHING STRATEGY FOCUS	<b>Organize students to interact with content.</b> The Vocab Scavenger Hunt provides students with rich opportunities to engage with the content of fitness running while interacting with their peers in a team environment. When implemented in its full form, this activity gives students a vigorous dose of exercise, provides an opportunity for them to analyze and use their bodies' feedback to adjust intensity, and reinforces the use of academic language.





A





## **3K: THE ONE WITH THE MOST**

### STUDENT TARGETS

- **Skill:** I will demonstrate proper running form while maintaining a steady and challenging pace.
- **Cognitive:** I will use correct fitness running terminology when completing fitness portfolio pages.
- **Fitness:** I will use a fitness portfolio to record performance times and set future goals.
- **Personal & Social Responsibility:** I will discuss the health benefits of fitness running as a lifetime physical activity.

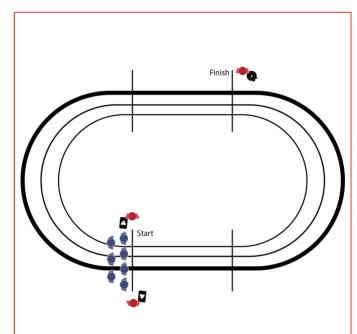
## ACTIVITY SET-UP & PROCEDURE

#### Equipment:

- 3–5 decks of cards (enough for each student to receive 7 cards)
- Stopwatch
- 3K Time Record Sheets (in portfolio)

#### Set-Up:

- 1. Students begin at the starting line.
- 2. Lap monitors (teachers and/or students) are positioned with playing cards.



#### Activity Procedures:

- 1. Today's 3K activity is called The One with the Most. In this activity, you will run a 3K (3000M, or 7.5 laps on a 400M track). As you run, you will collect playing cards from the lap monitors for each lap. The cards will determine your points, and they'll also help you count your laps.
- 2. The object of the activity is to receive cards that beat the teacher's hand (face cards=10, aces=1, 2s=2, and so on). I will draw my 7 cards when everyone has finished the run, and we'll add up our points.
- 3. When finished, everyone will walk 1 cool-down lap. Next, everyone will record their run time on the 3K Time Record Sheet. The first time on the sheet will set a baseline for your personal best. I will announce future run opportunities throughout the school year (mornings, lunches, afterschool) to give you the opportunity to improve your personal best.
- **4.** Running this 3K time trial will give you distance experience and give you the confidence for a real 5K running event.

#### Grade Level Progression:

L1: Complete the activity as described above.

L2: Select advanced running students to be peer coaches. They act as lap monitors but also take notes on feedback that can be provided to their classmates to help improve and refine form and performance.





## TEACHING CUES

- Set a Steady Pace
- Focus on Form and Breathing

HIGH SCHOOL

• Give Your Best Effort



**3K: THE ONE WITH THE MOST** 

UNIVERSAL Allow students to run this race as a relay, with teammates splitting the distance. Allow students to choose the distance of the run with a focus on setting a personal DESIGN best for that distance and then creating goals for improvement. **ADAPTATIONS** ACADEMIC 3K, 5K, Competency, Cool-Down, Fitness Portfolio, Health Benefits, Performance, LANGUAGE Refine **STANDARDS** Standard 3 [9.a,d,f] Demonstrate program-planning skills by assessing and & OUTCOMES analyzing personal fitness levels, setting goals, devising strategies, making timelines ADDRESSED for a personal physical fitness plan, and evaluating the components and progress of the personal fitness plan (a); Explain the relationship between heart rate, training zones, and exercise intensity, to include measures (e.g., heart rate monitors, pedometers, accelerometers) and appropriate training zones to meet exercise and personal fitness goals (d); Calculate resting heart rate, target heart rate, and blood pressure (f). • Standard 3 [10.a,c] Create a fitness and activity plan for the present and a potential plan for the future (postsecondary education, college/career) to address the healthrelated components of fitness (a); Identify fitness needs to prevent health concerns in the present and into the future (c). Standard 3[11/12.a,b,c] Assess individual level of health-related fitness using a • variety of appropriate measures (e.g., criterion-reference wellness tests, BMI, Fitnessgram®) and technology (heart-rate monitors) (a); Evaluate and adjust activity levels to meet personal fitness goals (b); Design and critique a personal fitness program, using available technology (e.g., electronic portfolios, tracking applications) and resources, to improve or maintain personal fitness levels in relation to the five components of fitness (c). DEBRIEF **DOK 1:** What would you include on a list about the health benefits of fitness QUESTIONS runnina? DOK 2: How would you apply what you know about the health benefits of fitness • running when creating a personal fitness plan in your portfolio? **DOK 3:** What facts would you use to persuade someone to try fitness running as a • routine personal fitness activity? DOK 4: Use the Fitness Running Portfolio pages to create a personal fitness • running plan that you can follow outside of class. Help students practice skills, strategies, and processes. Creating and then TEACHING executing a personal fitness plan is a process in which students will use the skills and STRATEGY knowledge they've developed to build a strategy for personal well-being. Use the FOCUS Fitness Running Portfolio and worksheets to guide students through this process. Take the time to read and provide feedback on the reasoning and logic for their work.









- **Standard 1 [9.a,f]** Demonstrate proficiency and refinement in locomotor, nonlocomotor, and manipulative skills through appropriate activities (e.g., outdoor pursuits, fitness activities) (a); Demonstrate competency in one or more specialized skills in health-related fitness activities (f).
- Standard 1 [10.a] Demonstrate skill attainment in one or more lifetime activities (a).
- **Standard 1 [11/12.a,c]** Demonstrate mastery in all basic skills and movement patterns required for the selected activity and the ability to use the skills with consistency in the appropriate setting (a); Demonstrate advanced movement patterns in self-selected movement or activity (c).
- **Standard 5 [11/12.f]** Apply rate of perceived exertion and pacing to a conditioning plan that meets the needs of a self-selected physical activity (f).



- Skill: I will demonstrate proper running form, focusing on pace and stride.
- Cognitive: I will discuss the importance of pacing.
- **Fitness:** I will find a comfortable pace that allows me to remain actively engaged during this activity.
- **Personal & Social Responsibility:** I will communicate with my team to determine and hold a pace that everyone can maintain.



- Aerobic
- Cardiorespiratory Endurance
- Comfortable
- Pace
- Stamina
- Stride



- Fitness Running Portfolio
- DOK Questions









SAMPLE LESSON PLAN

	TRANSITION NOTES	ACTIVITY	DEBRIEF
<b>1</b> INSTANT ACTIVITY	Victory Lap activity area is set up. As students arrive, they immediately begin the warm-up activity. Continue for 5 minutes and then transition to the track.	RPS Victory Lap	DOK 1: What is a warm- up? DOK 2: What can you notice about your body's reaction to the warm-up activity? DOK 3: Why is a warm- up important when you begin exercising?
<b>2</b> LEARNING TASK	Introduce Fitness Running to students with an explanation of running form. Explain and demonstrate the activity over a 100M distance. Then discuss the distance markers and group students at each marker.	Line Pursuit	DOK 1: What do you know about pace? DOK 2: How did the pace of the line runners affect the lead runner's ability to catch the line ahead of them? DOK 3: How is pace related to race distance? Give details to support your answer for a variety of distances.
<b>3</b> LEARNING TASK	Provide students with the DOK questions for the cool-down debrief. Prompt them to walk the first 200 meters with a focus on controlled breathing and heart rate recovery. During the second 200 meters, they will discuss the DOK questions with partners. When the cool-down is complete introduce the Fitness Running Portfolio.	Walk/Talk Cool Down	DOK 1: What is a cool- down? DOK 2: What can you notice about your body's reaction to the cool-down walk? DOK 3: Why is a cool- down important when you finish exercising?
4 EXIT ASSESSMENT	Fitness Running Portfolio (Day 1)		
-			

**RISING NEW YORK ROAD RUNNERS** 



LP

# **100M** (noun)

100 meters in distance, often measured as a quarter of the way around a standard outdoor track. May also refer to the 100-meter dash, a track and field race of the same length.

Dorie sprinted down the long side of the track to run **100M** as quickly as she could.







## **1600M**

(noun)

1600 meters in distance, often measured as 4 times around a standard outdoor track and equal to approximately 1 mile. May also refer to the 1600meter race, a track and field race of the same length.

Simone runs **1600M** every Saturday, tracking her time each week to see if she is improving.







## **200M**

(noun)

200 meters in distance, often measured as halfway around a standard outdoor track. May also refer to the 200-meter dash, a track and field race of the same length.

Hasan ran **200M** by coming around the curved part of the track and then down the straight side to the finish line.







# **3K RACE** (noun)

A community or competitive race of 3000 meters, which is approximately 1.86 miles and 7.5 times around a standard outdoor track.

Emma paced herself so that she could make it through the entire **3K race** without stopping.







## **400M**

(noun)

400 meters in distance, often measured as once around a standard outdoor track and equal to approximately a quarter mile. May also refer to the 400-meter dash, a track and field race of the same length.

Nate ran once around the track and achieved his personal best **400M** time.







#### 5K RACE (noun)

A community or competitive race of 5000 meters, which is approximately 3.1 miles and 12.5 times around a standard outdoor track.

Jordan loves to participate in **5K races** because they are a way to get involved in the community and stay healthy at the same time.







## **800M**

(noun)

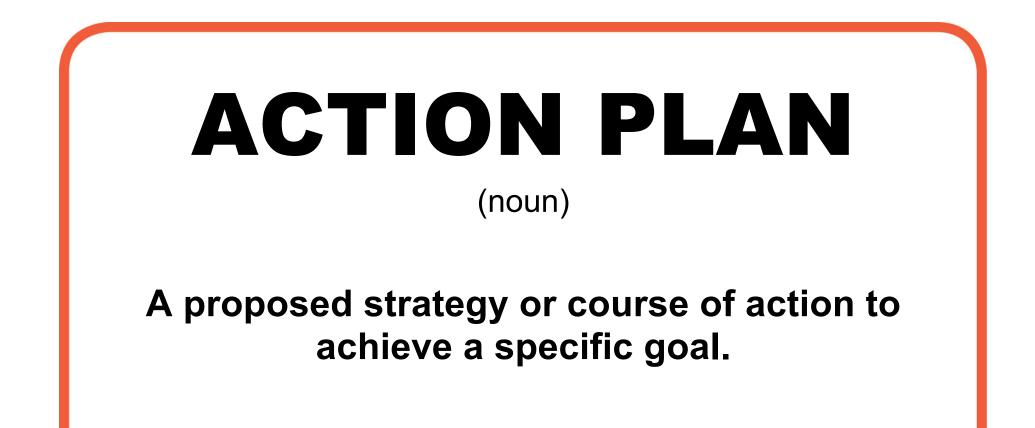
800 meters in distance, often measured as twice around a standard outdoor track and equal to approximately half a mile. May also refer to the 800meter race, a track and field race of the same length.

The class ran **800M** by completing two complete laps around the track.









Rachel's goal was to improve her average mile time by 30 seconds, so she made an **action plan** that would help her build strength and increase her endurance over the next four weeks.







### ACTIVITY LOG (noun)

A journal-like record that contains a list of activities completed and their dates so that the owner can remember and learn from prior experiences.

As Deedi followed her 5K training program, she kept an **activity log** so she could remember which workouts were most difficult and how much she had improved.









(adjective)

Relating to, involving, or requiring oxygen.

Aerobic exercise is usually performed for an extended duration at a low to moderate intensity, like going for a two-mile jog.







#### AEROBIC CAPACITY (noun)

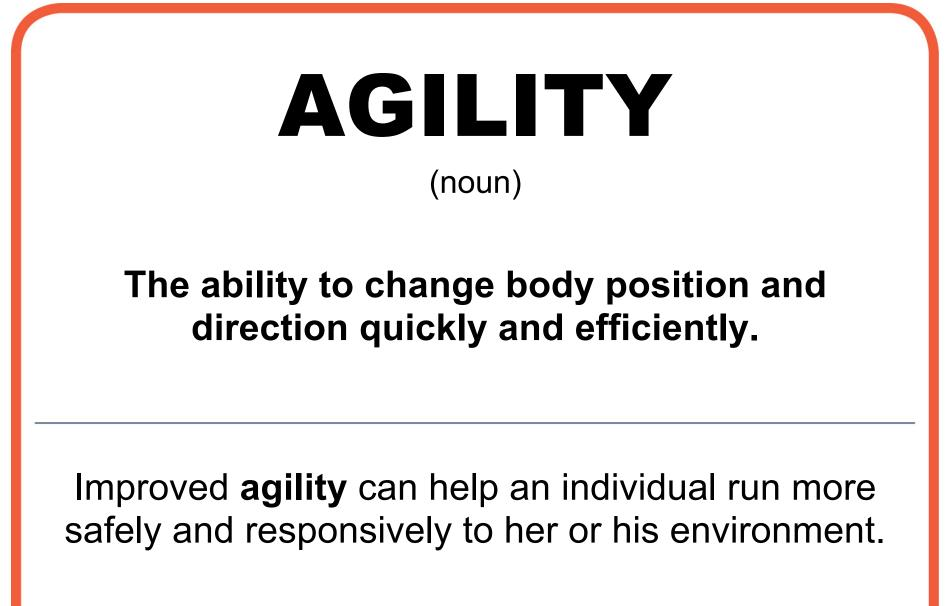
The body's ability to take in, transport, and use oxygen during vigorous physical activity.

Giselle knew that if she exercised regularly, she could increase her **aerobic capacity**.





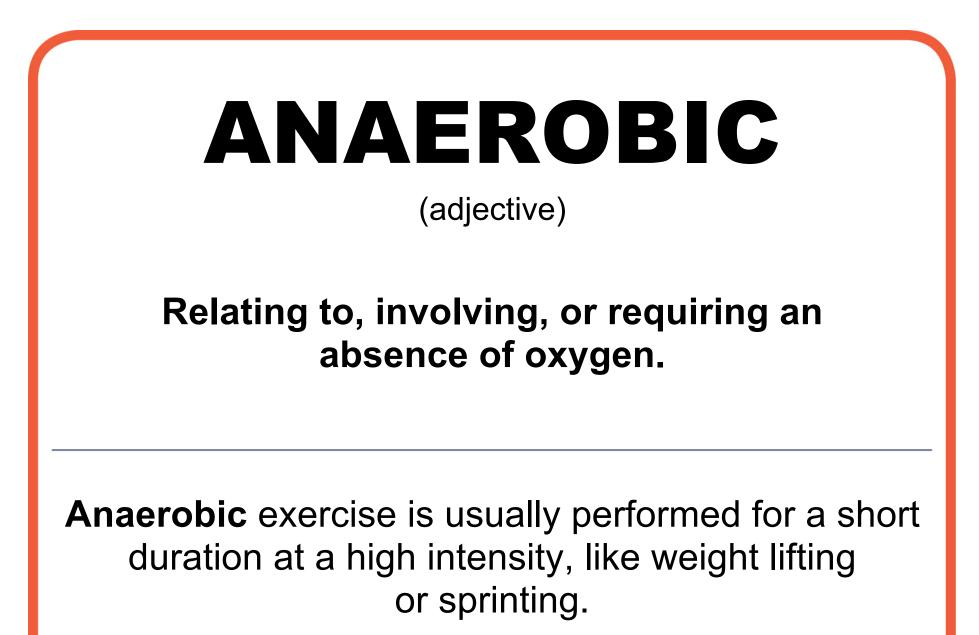


















# ARM SWING (noun)

The way a runner moves their arms while running. A proper arm swing increases running efficiency and consists of elbows bent at a 90-degree angle, relaxed shoulders and hands, and a smooth frontto-back (not side-to-side) motion.

David paid special attention to his **arm swing** because he wanted to conserve energy that would help him complete the 5K race with a new personal best time.







#### **ASSESSMENT** (noun)

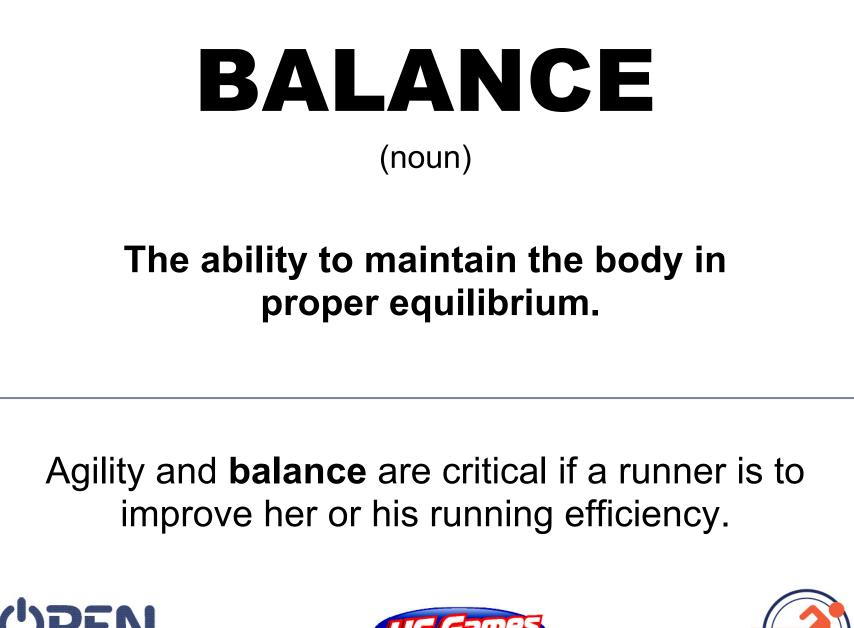
An evaluation of the state, quality, or ability of a person or thing.

According to his coach's **assessment**, Charlie's running stride was a little too long. He would perform better if he took more steps while running.













#### CARDIORESPIRATORY ENDURANCE (noun)

The ability of the heart, lungs, and blood vessels to supply oxygen and nutrients to the muscles during long periods of exercise.

Sallie jogged a little farther each time she went for a run in order to improve her cardiorespiratory endurance.







#### CHALLENGE (noun)

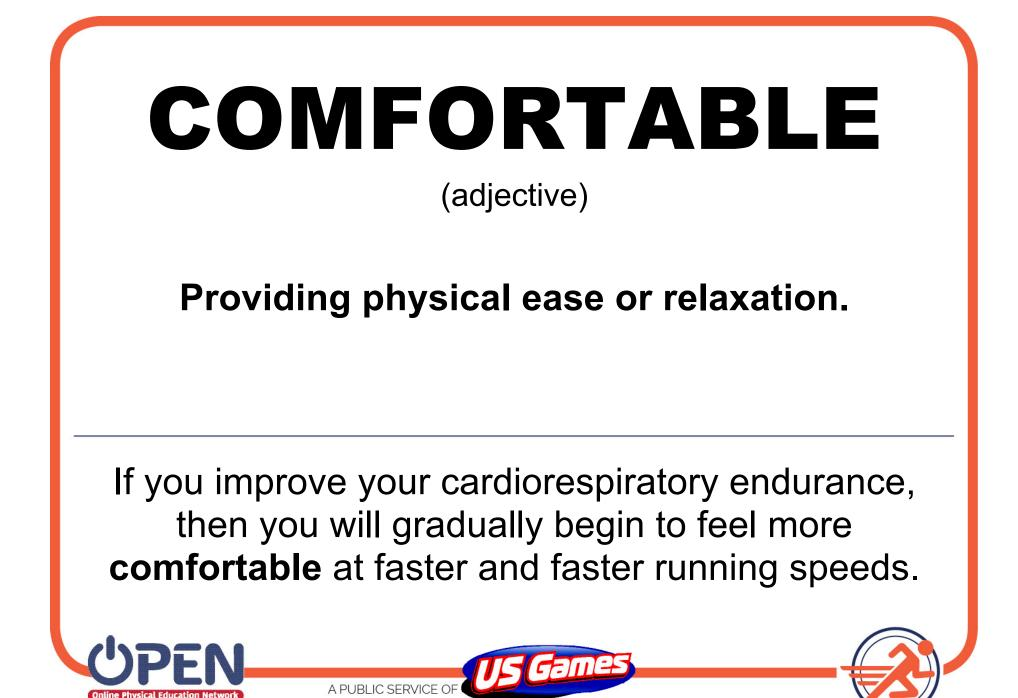
Something that presents difficulty and requires effort to master or achieve.

Jules was proud of his 3K race time, so his next **challenge** would be to improve his 5K race time.









### **COMPETENCY** (noun)

The ability to successfully and consistently complete a task or perform a skill.

A runner's performance in a race depends on their **competency** in executing proper running form.







### COOL-DOWN (noun)

A series of moderate exercises, done after more intense activity, which allows the body to gradually return to a resting or near-resting state.

Gabriela ran hard for 30 minutes, and then she performed a **cool-down** by jogging lightly for five more minutes.







### **DEHYDRATION** (noun)

The loss of water from the body, or the state of having lost too much water from the body for it to continue functioning optimally.

**Dehydration** before or during a race can cause suboptimal performance and, potentially, injury.









(noun)

A strong feeling of want, either for a thing or for an event to come to pass.

Angelique had a strong **desire** to run her 5K race in less than 30 minutes, so she trained hard and fueled her body well before the race.







#### **DYNAMIC WARM-UP** (noun)

Activity done at the beginning of a bout of exercise in which movement, momentum, and active muscular effort are used to stretch and prepare muscles for exercise.

Kiese noticed that he always felt more comfortable and confident during a run if he performed a dynamic warm-up first.







# (noun)

The ability to produce an intended result; effectiveness. Self-efficacy is a person's belief in her/his effectiveness or ability to succeed.

The body's **efficacy** during a run is dependent on how well you fuel it and train it.







# **ELECTROLYTES** (noun)

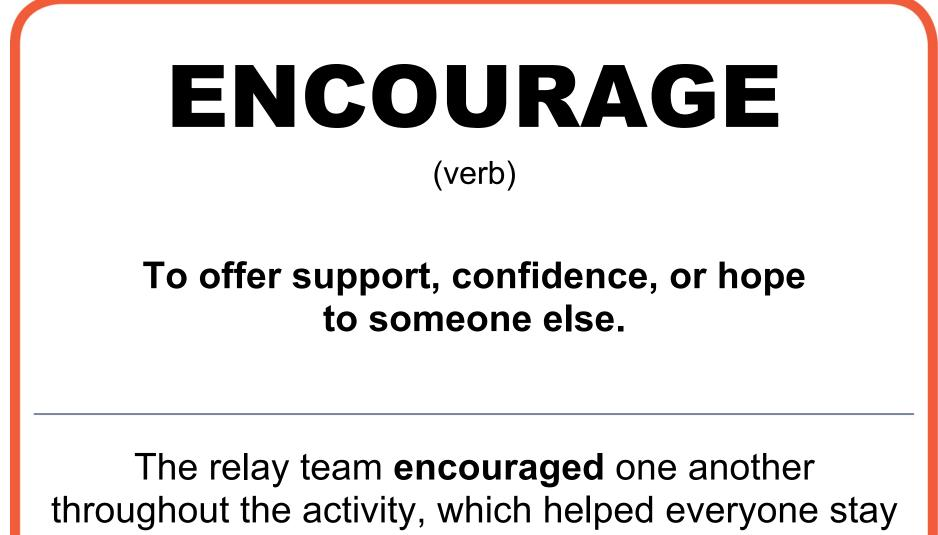
The ionized or ionizable constituents of a living cell, blood, or other organic matter.

Common **electrolytes** include sodium, potassium, calcium and bicarbonate, and eating fruits and vegetables is a good way to get more of them into your diet.









motivated to cross the finish line.









A proposed course of action to reach a desired level of fitness, typically including an exercise schedule and approach to nutrition.

Ainsley's **fitness plan** included cardio five times per week and strength training three times per week.









#### **GROWTH MINDSET** (noun)

Defined by psychologist Carol Dweck as a belief that abilities can be developed through dedication and hard work; raw talent and common knowledge are just starting points.

Having a **growth mindset** allowed Jing to realize that a well-executed fitness plan could help him achieve his ideal average mile time.







### HEALTH BENEFIT (noun)

An improvement to a person's overall well-being resulting from a physical activity or food choice.

The **health benefits** of fitness running include improved cardiorespiratory endurance, increased aerobic capacity, and greater muscular strength.







#### HEALTH-RELATED FITNESS (noun)

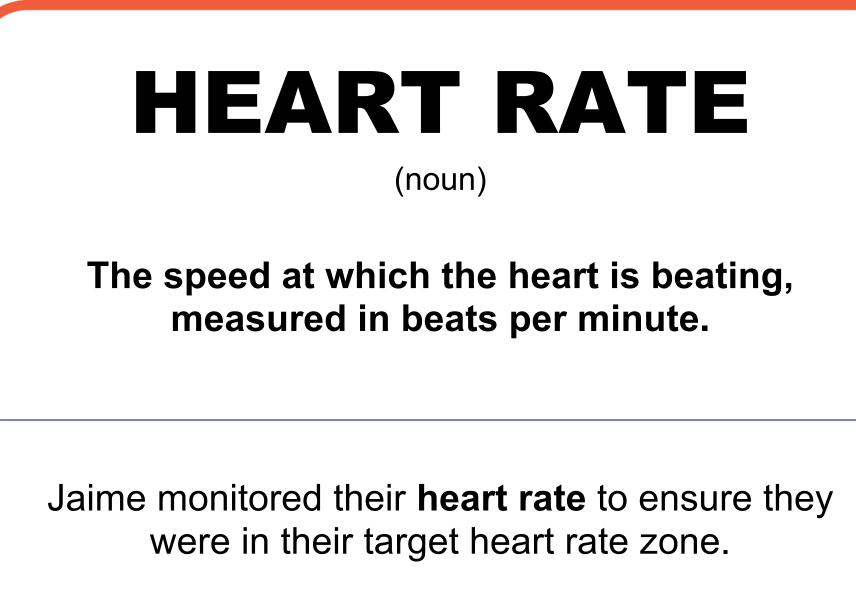
A group of 5 physical characteristics that contribute to a person's overall well-being. The 5 components of Health-Related Fitness include Cardiovascular Endurance, Muscular Strength, Muscular Endurance, Flexibility, and Body Composition.

Fitness running is an effective method of improving health-related fitness.















#### HEART RATE MONITOR (noun)

Wearable technology that measures real-time heart beats per minute.

Wearing a **heart rate monitor** is one way to track your performance during a long run.







#### HEART RATE RECOVERY (noun)

The heart's ability to recover to a normal rate immediately after a bout of exercise, and then again after a specified time period—commonly 1 and 3 minutes after completion. A person's recovery time is shorter if their cardiorespiratory fitness is better.

Roxie recorded her heart rate recovery after every run in order to track her level of cardiorespiratory fitness.







HEART RATE ZONE

A range of heart beats per minute, measured as a percentage of one's maximum heart rate, identified because specific health benefits are associated with sustained exercise intensity within that range.

The three **heart rate zones** are general body health, heart health, and max performance.







# (noun)

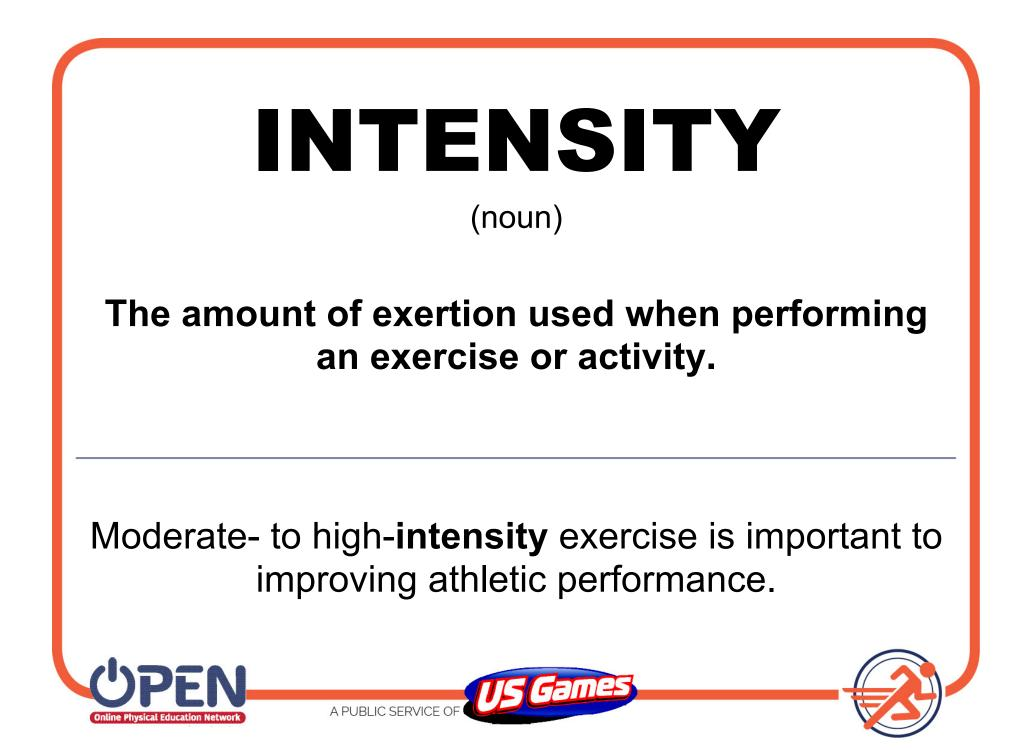
The process of drinking the correct amount water needed to keep your body working right.

**Hydration** is just one component of a well-rounded fitness plan; exercise and nutrition must also be included.









#### LACTATE THRESHOLD (noun)

A level of running intensity at which one's blood lactate levels increase exponentially (faster than it can be removed).

Jun's lactate **threshold** got higher and higher the further he got into his 5K training program.







# (noun)

A chemical produced during exercise that arises when the body's demand for oxygen exceeds its capacity to take in oxygen. Lactic acid buildup during exercise causes a burning feeling in the muscles that is associated with fatigue.

Jamila began to feel the **lactic acid** build up in her legs during the 200M dash.







#### LEADERSHIP (noun)

The effective use of people skills to organize and motivate others to work cooperatively toward a common goal.

Brandon noticed that his relay team seemed fatigued, so he took a position of **leadership** and began encouraging them to persevere.







#### MENTAL WELLNESS (noun)

A state of well-being in which a person realizes her/his own abilities, can cope with the normal stresses of life, can work productively and fruitfully, and is able to make a contribution to her or his community.

**Mental wellness** is just as important as physical wellness to building a balanced, healthy life.







#### MINDFUL BREATHING (noun)

### Breathing attentively and intentionally, especially as a tenet of mental wellness.

Kyle used **mindful breathing** to help him catch his breath in between 100M sprints.







# (noun)

A mental state achieved by focusing one's awareness on the present moment while calmly acknowledging and accepting one's feelings, thoughts, and bodily sensations.

Incorporate **mindfulness** into your workouts, and you will become even better at noticing and understanding the signals your body is providing to you.







## (noun)

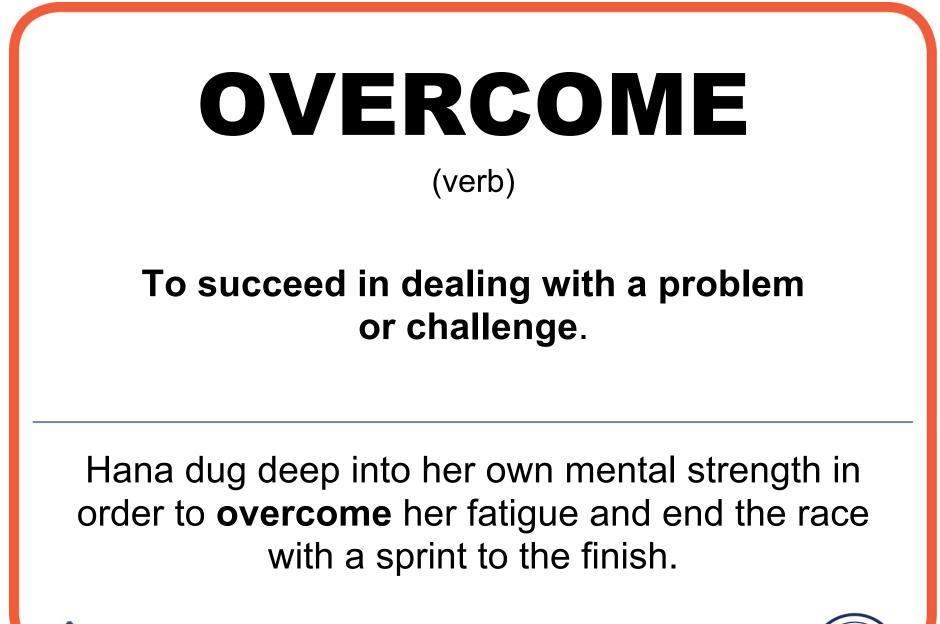
A way of preparing meals and snacks in which different nutrients are in proportions that optimize health.

Nutritional balance is just as important as exercise when it comes to creating a well-balanced fitness plan.

















# A steady and consistent speed at which a person moves or works, often in order to avoid becoming overly tired.

Jogging at a moderate, steady **pace** is a form of aerobic exercise.







# (noun)

How hard an individual feels her/his body is working during a bout of physical activity or exercise.

The four rates of **perceived exertion** are light activity, moderate, vigorous, and max.







# **PERFORMANCE** (noun)

The process of carrying out an action, task, or function.

Your **performance** in a 5K race will be best if you execute a thoughtful fitness plan, including challenging training sessions and healthful nutrition.







# **PERSEVERANCE** (noun)

Continued effort to do or achieve something despite difficulties, failure, or opposition.

**Perseverance** is important in fitness running because it can be challenging to push through fatigue and exert mental toughness.









The best performance of a specified activity that a person has ever achieved.

### Jerry worked hard to achieve his **personal best** in the 3K race.







#### **PERSONAL FITNESS** (noun)

A continuum that moves from worse to better in terms of physical, mental, and emotional health. This continuum represents an individual journey and is unique for every person based on past, current, and future expectations and goals.

Anne plans to incorporate fitness running into her daily life in order to improve and maintain her level of **personal fitness**.







#### **PHYSIOLOGICAL RESPONSE** (noun)

### An automatic reaction of the body / body systems in response to an event or stimulus.

### An increased heart rate is a **physiological response** to running.







#### **POSITIVE LANGUAGE** (noun)

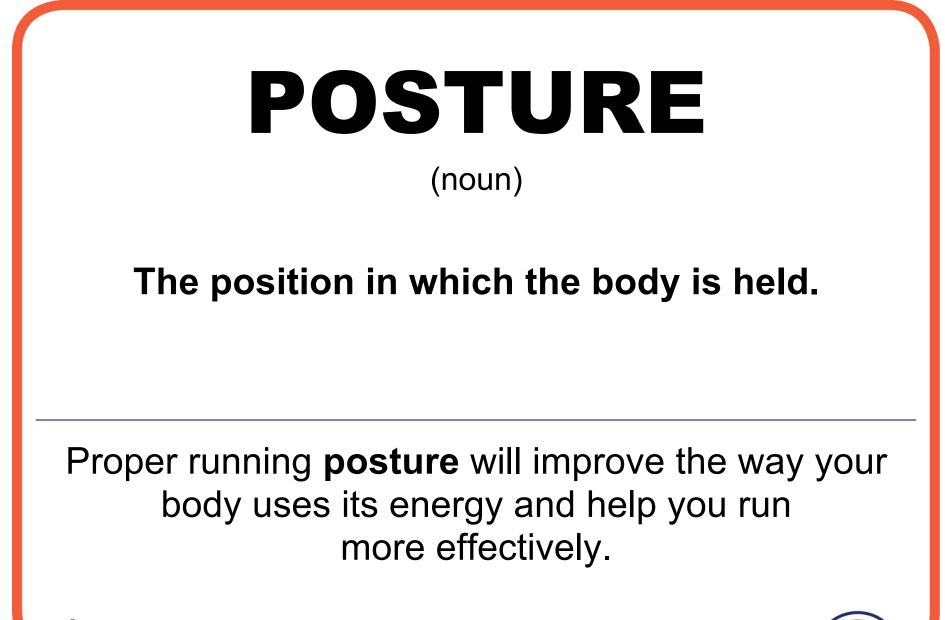
A method of verbal communication that uses an optimistic tone and focuses on what is good or can be improved in a given situation, task, or environment.

Using **positive language** to motivate yourself when running can help you continue when you begin to feel fatigued.





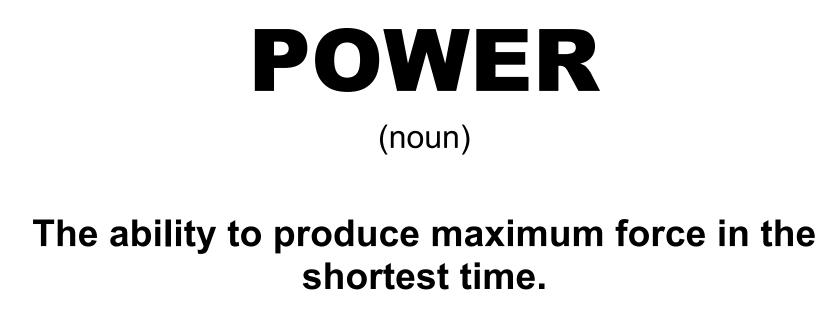










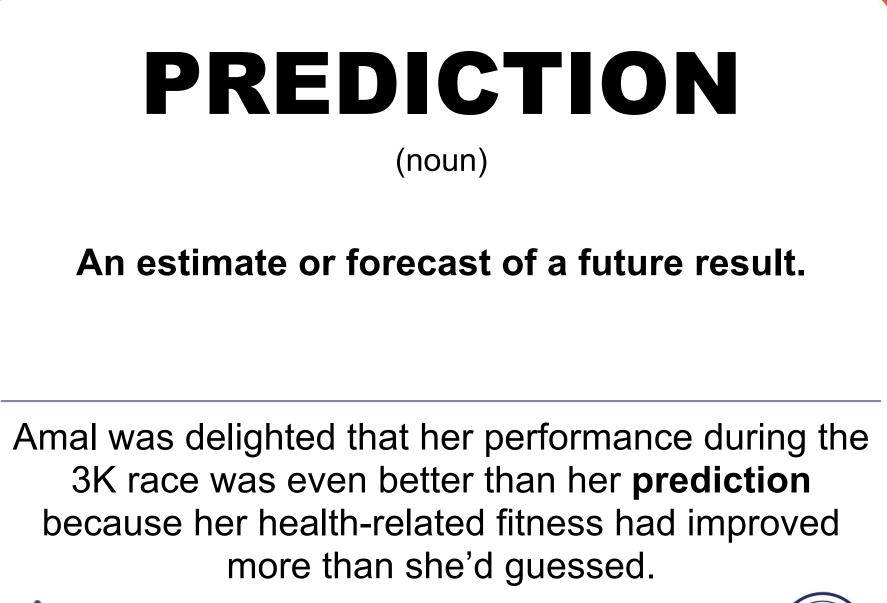


Anthony watched the marathon runner push more **power** into her legs in order to give herself a boost of speed as she approached the race's finish line.













## RECOVERY HEART RATE

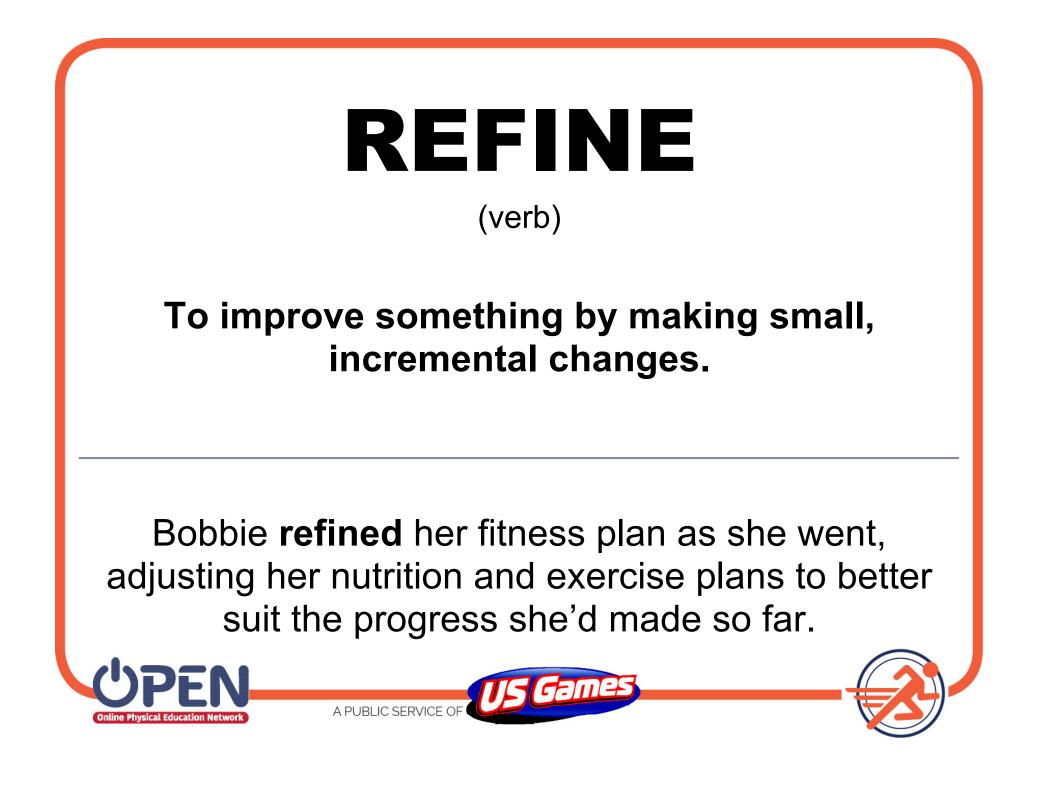
A measure of the heart's ability to return to a normal ambient heart rate after you stop exercising, usually expressed as an interval of time.

Aubrey measured her **recovery heart rate** after each workout and found that it was improving steadily.









#### RISK FACTOR (noun)

Something that increases a person's risk or susceptibility to a certain future state, especially in regard to health considerations.

Lack of physical activity is a **risk factor** for heart disease, which is why fitness running makes for a great lifelong fitness activity.







#### SMART GOAL (noun)

A target outcome that is Specific, Measurable, Attainable, Relevant, and Timely.

Caleb's **SMART Goal** was to improve his 1-mile personal best time before the school's 3K race event. He has an action plan that includes purposeful training and a dedicated routine.







#### SOCIAL INTERACTION (noun)

An exchange of communication between two or more individuals.

Community 5K running events are a great forum for **social interaction** with like-minded people.







# SOCIAL SUPPORT

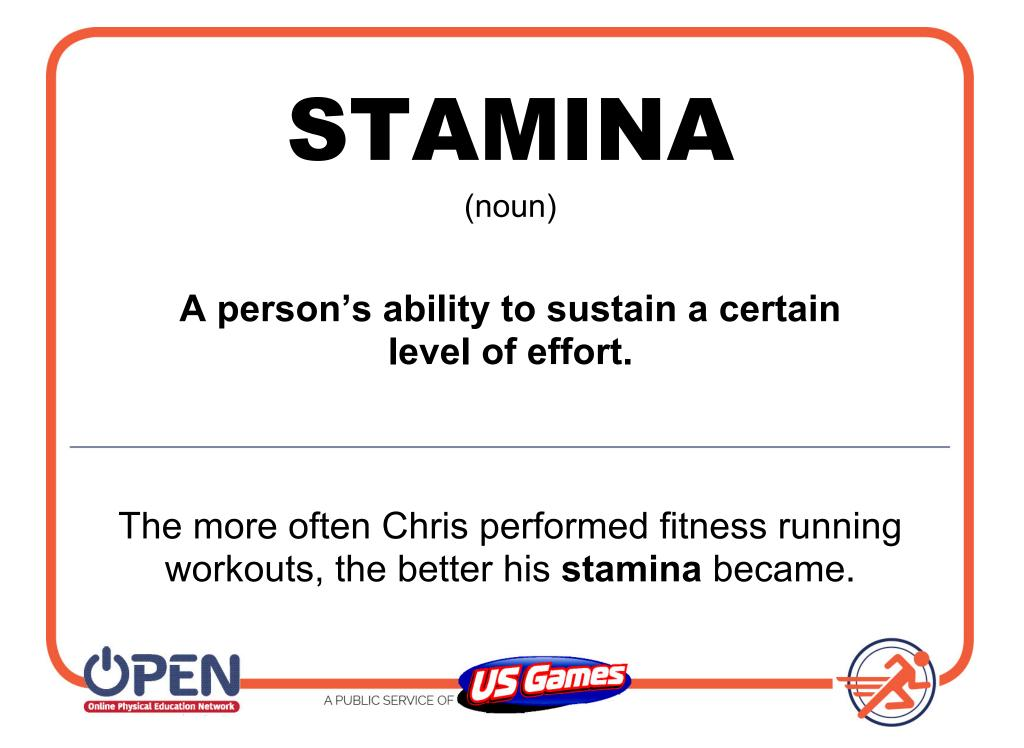
Help, encouragement, and/or comfort given by a network of friends, family, and community members.

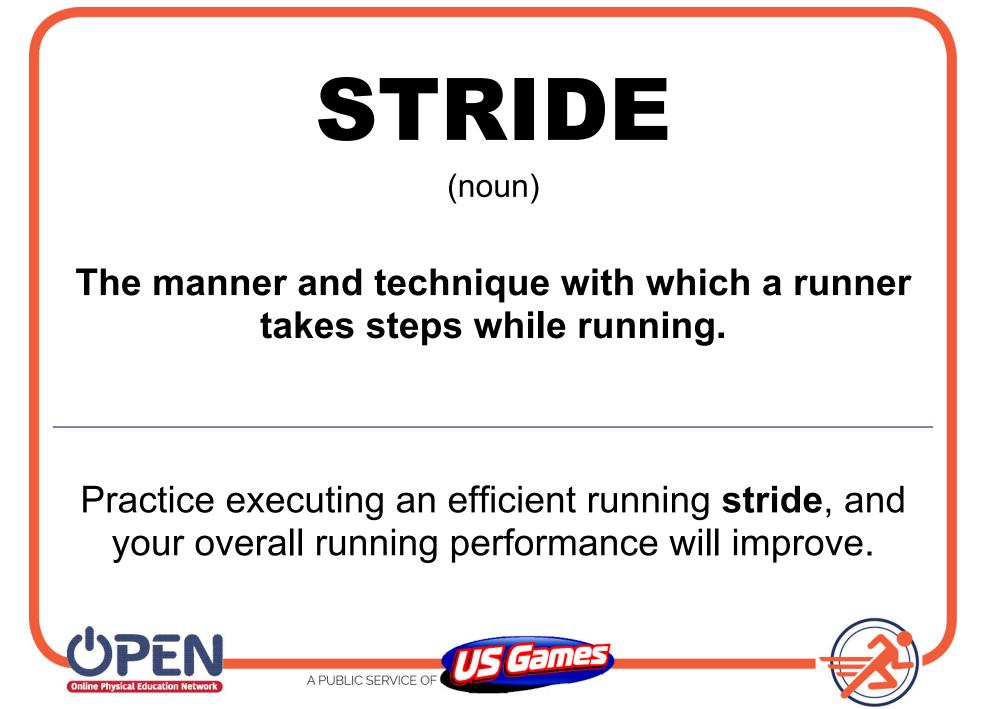
Joey decided to start a fitness running club after school so that he and his friends could offer each other **social support** in executing their fitness plans.











#### TARGET HEART RATE (noun)

A range in the number of heart beats per minute chosen in order to reach a level of exercise intensity required to gain specific fitness benefits.

Miguel sped up in order to increase his pulse and hit his **target heart rate** for the workout.







#### TARGET HEART RATE ZONE (noun)

A range of heart beats per minute, measured as a percentage of one's maximum heart rate, chosen in order to reach a level of exercise intensity required to gain specific fitness benefits.

Rochelle started the race too fast and found herself above her **target heart rate zone**, so she slowed down a bit.







### TECHNIQUE

(noun)

A skillful or efficient way of performing an activity.

**Technique** is just as important in fitness running as strength and endurance.









The length of time available to complete a goal or until a specific event.

Zchantel's training program had a **timeline** of 12 weeks, so she decided to increase the intensity of her exercises a bit each week.







# (noun)

A colorless, transparent, odorless liquid that forms the seas, lakes, rivers, and rain and is the basis of the fluids of living organisms.

Drink water when you engage in fitness running so that you won't become dehydrated.











Walk to the next cone marker by taking side squat steps. Stay balanced, push your glutes back, keep your knees over your toes.









Walk to the next cone marker by taking front lunge steps. Long stride in balanced alignment, back knee down, front knee directly above your foot.









Skip to the next cone marker by using giant skips, pushing as high as you can go. Step-hop, swing arms, and drive up as high as you can.









Zombie walk to the next cone. Swing step, bringing leg and foot up to touch toe with same side hand. Alternate swing steps.







List the names of all group members:

Check Point #	Distance	Record HR Data for All Group Members
Check Point 1	100M	
Check Point 2	200M	
Check Point 3	400M	
Check Point 4	800M	

#### Check Point (CP) Questions (Allow each group member to provide an answer to the questions below.)

CP 1: Give an example of a person who has demonstrated perseverance. Briefly discuss why you choose that person?

CP 2: What is 1 benefit to exercising in the Heart Health target heart rate zone?

CP 3: Name a sport or activity in which physical activity in the Max Performance heart rate zone would be important?

CP 4: What is 1 thing you can do to ensure that you're getting enough daily physical activity.



#### List the names of all group members:

Check Point #	Distance	Record HR Data for All Group Members
Check Point 1	200M	
Check Point 2	400M	
Check Point 3	800M	
Check Point 4	100M	

#### Check Point (CP) Questions (Allow each group member to provide an answer to the questions below.)

CP 1: Give an example of a person who has demonstrated perseverance. Briefly discuss why you choose that person?

CP 2: What is 1 benefit to exercising in the Heart Health target heart rate zone?

CP 3: Name a sport or activity in which physical activity in the Max Performance heart rate zone would be important?

CP 4: What is 1 thing you can do to ensure that you're getting enough daily physical activity.



#### List the names of all group members:

Check Point #	Distance	Record HR Data for All Group Members
Check Point 1	400M	
Check Point 2	800M	
Check Point 3	200M	
Check Point 4	100M	

#### Check Point (CP) Questions (Allow each group member to provide an answer to the questions below.)

CP 1: Give an example of a person who has demonstrated perseverance. Briefly discuss why you choose that person?

CP 2: What is 1 benefit to exercising in the Heart Health target heart rate zone?

CP 3: Name a sport or activity in which physical activity in the Max Performance heart rate zone would be important?

CP 4: What is 1 thing you can do to ensure that you're getting enough daily physical activity.



#### List the names of all group members:

Check Point #	Distance	Record HR Data for All Group Members
Check Point 1	800M	
Check Point 2	200M	
Check Point 3	100M	
Check Point 4	400M	

#### Check Point (CP) Questions (Allow each group member to provide an answer to the questions below.)

CP 1: Give an example of a person who has demonstrated perseverance. Briefly discuss why you choose that person?

CP 2: What is 1 benefit to exercising in the Heart Health target heart rate zone?

CP 3: Name a sport or activity in which physical activity in the Max Performance heart rate zone would be important?

CP 4: What is 1 thing you can do to ensure that you're getting enough daily physical activity.



















Roll the dice. Run the correct distance. Enter your initials, number of points scored, and then add those point to the running total from the line above. Roll, run, record, repeat.

#### Name of Team Members:

Roll #	Initials of Point Scorer	Number of Point Scored	Running Total
1			
2			
3			
4			
5			
6			
7			
8			
9			
10			
11			
12			
13			
14			
15			
16			
17			
18			
19			
20			

Final Total Score: \_\_\_\_\_



A community or competitive race of 5000 meters, which is approximately 3.1 miles and 12.5 times around a standard outdoor track.



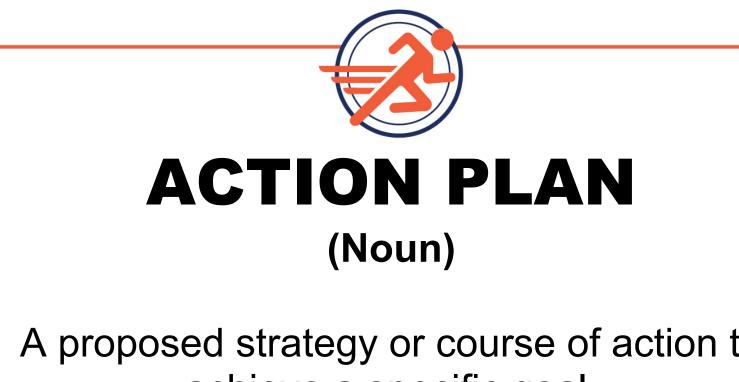




800 meters in distance, often measured as twice around a standard outdoor track and equal to approximately half a mile. May also refer to the 800-meter race, a track and field race of the same length.







#### A proposed strategy or course of action to achieve a specific goal.









## AEROBIC CAPACITY (Noun)

# The body's ability to take in, transport, and use oxygen during vigorous physical activity.



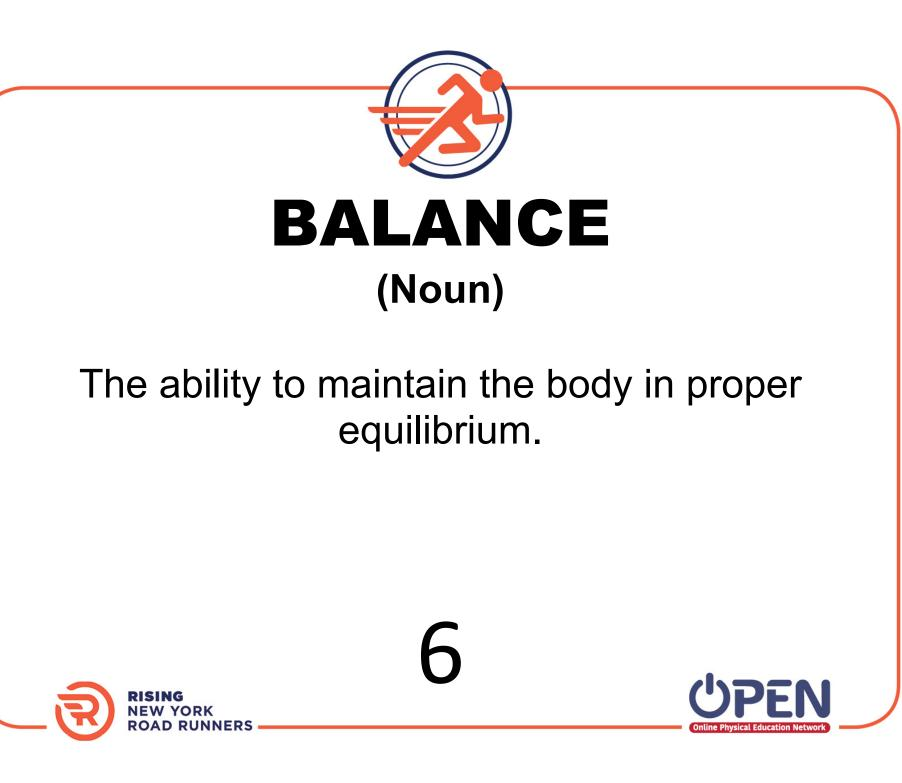




The way a runner moves their arms while running. A proper arm swing increases running efficiency and consists of elbows bent at a 90degree angle, relaxed shoulders and hands, and a smooth front-to-back (not side-to-side) motion.









# Something that presents difficulty and requires effort to master or achieve.





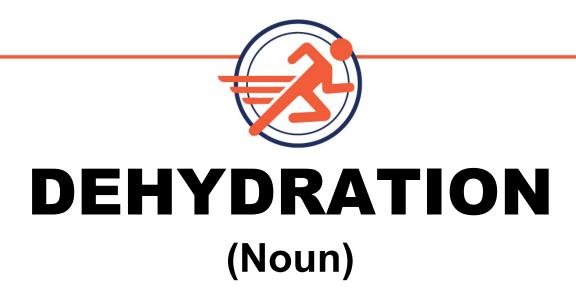


A series of moderate exercises, done after more intense activity, which allows the body to gradually return to a resting or near-resting state.









The loss of water from the body, or the state of having lost too much water from the body for it to continue functioning optimally.










## DYNAMIC WARM-UP (Noun)

Activity done at the beginning of a bout of exercise in which movement, momentum, and active muscular effort are used to stretch and prepare muscles for exercise.

10










### **GROWTH MINDSET** (Noun)

Defined by psychologist Carol Dweck as a belief that abilities can be developed through dedication and hard work; raw talent and common knowledge are just starting points.

12















#### HEALTH-RELATED FITNESS (Noun)

A group of 5 physical characteristics that contribute to a person's overall well-being. The 5 components of Health-Related Fitness include Cardiovascular Endurance, Muscular Strength, Muscular Endurance, Flexibility, and Body Composition.








A range of heart beats per minute, measured as a percentage of one's maximum heart rate, identified because specific health benefits are associated with sustained exercise intensity within that range.









## The process of drinking the correct amount water needed to keep your body working right.









# The amount of exertion used when performing an exercise or activity.









A chemical produced during exercise that arises when the body's demand for oxygen exceeds its capacity to take in oxygen. Lactic acid buildup during exercise causes a burning feeling in the muscles that is associated with fatigue.

18







A state of well-being in which a person realizes her/his own abilities, can cope with the normal stresses of life, can work productively and fruitfully, and is able to make a contribution to her or his community.







### MINDFUL BREATHING (Noun)

# Breathing attentively and intentionally, especially as a tenet of mental wellness.










## NUTRITIONAL BALANCE (Noun)

A way of preparing meals and snacks in which different nutrients are in proportions that optimize health.











### **PERCEIVED EXERTION** (Noun)

How hard an individual feels her/his body is working during a bout of physical activity or exercise.











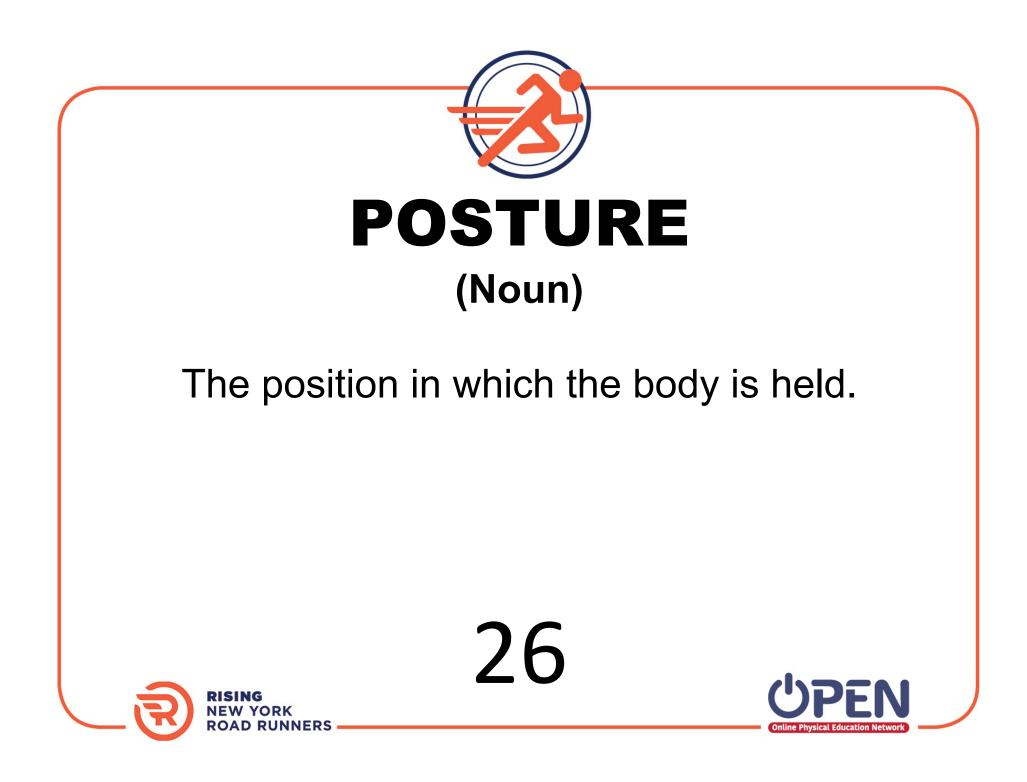
# **POSITIVE LANGUAGE** (Noun)

A method of verbal communication that uses an optimistic tone and focuses on what is good or can be improved in a given situation, task, or environment.

25







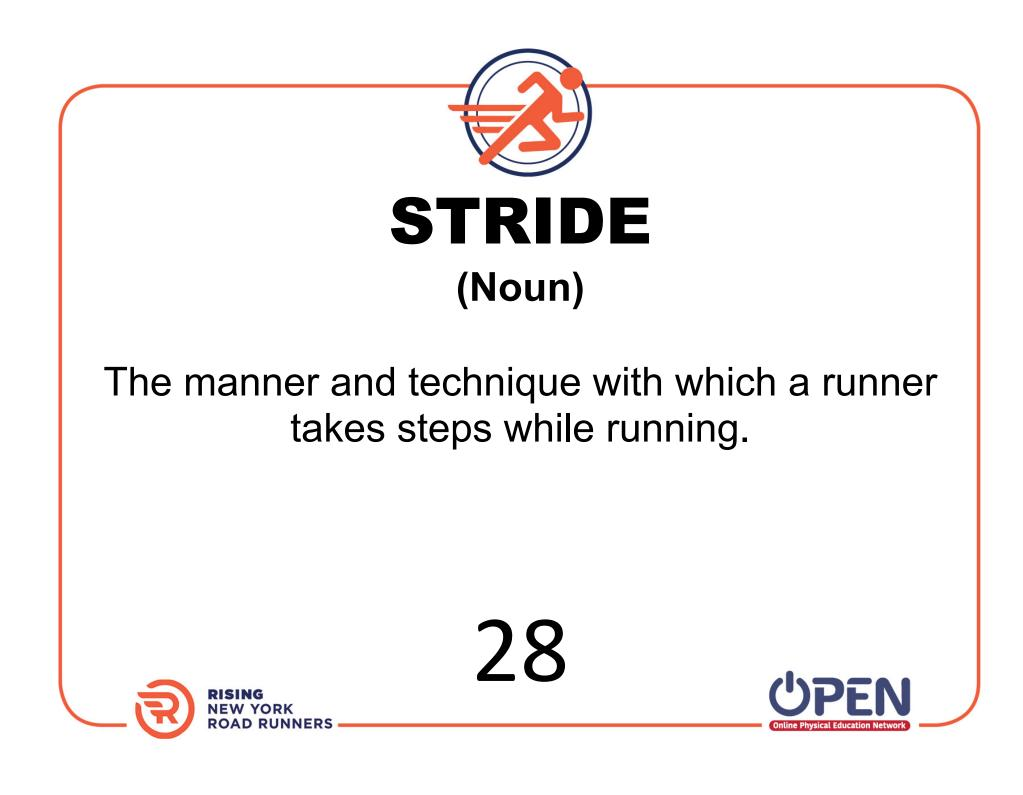


# A target outcome that is Specific, Measurable, Attainable, Relevant, and Timely.











# TARGET HEART RATE ZONE (Noun)

A range of heart beats per minute, measured as a percentage of one's maximum heart rate, chosen in order to reach a level of exercise intensity required to gain specific fitness benefits.







A colorless, transparent, odorless liquid that forms the seas, lakes, rivers, and rain and is the basis of the fluids of living organisms.







CARD #. WORD (Part of Speech) Definition.

- 1. **5K RACE (Noun)** A community or competitive race of 5000 meters, which is approximately 3.1 miles and 12.5 times around a standard outdoor track.
- 2. **800M (Noun)** 800 meters in distance, often measured as twice around a standard outdoor track and equal to approximately half a mile. May also refer to the 800-meter race, a track and field race of the same length.
- 3. ACTION PLAN (Noun) A proposed strategy or course of action to achieve a specific goal.
- 4. **AEROBIC CAPACITY (Noun)** The body's ability to take in, transport, and use oxygen during vigorous physical activity.
- 5. **ARM SWING (Noun)** The way a runner moves their arms while running. A proper arm swing increases running efficiency and consists of elbows bent at a 90-degree angle, relaxed shoulders and hands, and a smooth front-to-back (not side-to-side) motion.
- 6. **BALANCE (Noun)** The ability to maintain the body in proper equilibrium.
- 7. **CHALLENGE (Noun)** Something that presents difficulty and requires effort to master or achieve.
- 8. **COOL-DOWN (Noun)** A series of moderate exercises, done after more intense activity, which allows the body to gradually return to a resting or near-resting state.
- 9. **DEHYDRATION (Noun)** The loss of water from the body, or the state of having lost too much water from the body for it to continue functioning optimally.
- 10. **DYNAMIC WARM-UP (Noun)** Activity done at the beginning of a bout of exercise in which movement, momentum, and active muscular effort are used to stretch and prepare muscles for exercise.
- 11. **ENCOURAGE (Verb)** To offer support, confidence, or hope to someone else.
- 12. **GROWTH MINDSET (Noun)** Defined by psychologist Carol Dweck as a belief that abilities can be developed through dedication and hard work; raw talent and common knowledge are just starting points.
- 13. **HEALTH BENEFIT (Noun)** An improvement to a person's overall well-being resulting from a physical activity or food choice.
- 14. **HEALTH-RELATED FITNESS (Noun)** A group of 5 physical characteristics that contribute to a person's overall well-being. The 5 components of Health-Related Fitness include Cardiovascular Endurance, Muscular Strength, Muscular Endurance, Flexibility, and Body Composition.
- 15. **HEART RATE ZONE (Noun)** A range of heart beats per minute, measured as a percentage of one's maximum heart rate, identified because specific health benefits are associated with sustained exercise intensity within that range.



- CARD #. WORD (Part of Speech) Definition.
- 16. **HYDRATION (Noun)** The process of drinking the correct amount water needed to keep your body working right.
- 17. **INTENSITY (Noun)** The amount of exertion used when performing an exercise or activity.
- 18. **LACTIC ACID (Noun)** A chemical produced during exercise that arises when the body's demand for oxygen exceeds its capacity to take in oxygen. Lactic acid buildup during exercise causes a burning feeling in the muscles that is associated with fatigue.
- 19. **MENTAL WELLNESS (Noun)** A state of well-being in which a person realizes her/his own abilities, can cope with the normal stresses of life, can work productively and fruitfully, and is able to make a contribution to her or his community.
- 20. **MINDFUL BREATHING (Noun)** Breathing attentively and intentionally, especially as a tenet of mental wellness.
- 21. **NUTRITIONAL BALANCE (Noun)** A way of preparing meals and snacks in which different nutrients are in proportions that optimize health.
- 22. **PACE (Noun)** A steady and consistent speed at which a person moves or works, often in order to avoid becoming overly tired.
- 23. **PERCEIVED EXERTION (Noun)** How hard an individual feels her/his body is working during a bout of physical activity or exercise.
- 24. **PERSONAL BEST (Noun)** The best performance of a specified activity that a person has ever achieved.
- 25. **POSITIVE LANGUAGE (Noun)** A method of verbal communication that uses an optimistic tone and focuses on what is good or can be improved in a given situation, task, or environment.
- 26. **POSTURE (Noun)** The position in which the body is held.
- 27. **SMART GOAL (Noun)** A target outcome that is Specific, Measurable, Attainable, Relevant, and Timely.
- 28. STRIDE (Noun) The manner and technique with which a runner takes steps while running.
- 29. **TARGET HEART RATE ZONE (Noun)** A range of heart beats per minute, measured as a percentage of one's maximum heart rate, chosen in order to reach a level of exercise intensity required to gain specific fitness benefits.
- 30. **WATER (Noun)** A colorless, transparent, odorless liquid that forms the seas, lakes, rivers, and rain and is the basis of the fluids of living organisms.

VOCAB SCAVENGER HUNT SCORECARD						
Team Name	Team Name:			Team Name:		
Round #	Round # Card # Word			Card #	Word	
1			1			
2			2			
3			3			
4			4			
5			5			
6			6			
7			7			
8			8			
VOCAB SC	AVENGEI	R HUNT SCORECARD	VOCAB SC	AVENGE	R HUNT SCORECARD	
Team Name	):		Team Name	:		
Team Name Round #		R HUNT SCORECARD	Team Name Round #		R HUNT SCORECARD	
Team Name	):		Team Name	:		
Team Name Round # 1	):		Team Name Round # 1	:		
Team Name Round # 1 2	):		Team Name Round # 1 2	:		
Team Name Round # 1 2 3	):		Team Name Round # 1 2 3	:		
Team Name Round # 1 2 3 4	):		Team Name Round # 1 2 3 4	:		
Round #           1           2           3           4           5	):		Team Name           Round #           1           2           3           4           5	:		
Round #           1           2           3           4           5           6	):		Team Name           Round #           1           2           3           4           5           6	:		

### **OPENPhysEd.org**







UNIVERSAL DESIGN ADAPTATIONS

**Universal Design for Learning** (UDL) is a strategy for eliminating instructional and environmental barriers for every member of a learning community in order to meet the needs of all students across the continuum of physical, intellectual, and emotional abilities. Although we acknowledge that it would be impossible to build one curriculum to meet the needs of every single child, we strongly believe that striving to maximize the active and meaningful participation for all students is a core responsibility of every educator.

OPEN has embraced this responsibility by working to create suggested Universal Design Adaptations intended to serve as baseline recommendations for modifying learning activities. The text *Strategies for Inclusion: A Handbook for Physical Educators* by Lauren J. Lieberman and Cathy Houston-Wilson provides the foundation for our work in this area.

The table below offers additional adaptations in an effort to move closer to the ideal of Universal Design.

Equipment	Rules	Environment	Instruction
<ul> <li>Provide auditory signals to help students move along a safe pathway</li> <li>Increase or decrease the size of the running area/lanes</li> <li>Provide racing chairs for wheelchair users</li> </ul>	<ul> <li>Run relay-style courses, with students working together to run short individual distances that add up to longer distance runs</li> <li>Allow students an opportunity to modify rules to match their skills and interests</li> </ul>	<ul> <li>Provide visual cues and reminders throughout the running areas</li> <li>Use large, bright directional signs and signals</li> <li>Ensure surfaces are safe and appropriate for all to participate</li> </ul>	<ul> <li>Prompt students to walk. Focus on arm and leg movements.</li> <li>Provide running guides</li> <li>Provide visual cues and/or videos demonstrating upper- and lower-body running form</li> </ul>

#### Potential Universal Design Adaptations for Fitness Running

Lieberman, L.J., & Houston-Wilson, C. (2009). *Strategies for Inclusion: A Handbook for Physical Educators (2nd ed.).* Champaign, IL: Human Kinetics.

**UPEN** TOOLS FOR LEARNING FITNESS RUNNING



### HEART RATE ZONE CHART


	HR Zone BPM	Benefits	Perceived Exertion	<b>Recommended For:</b>
PERFORMANCE	90 to 100% <b>180 – 200</b>	Max performance & speed	Exhausting for breathing and muscles	Those training for specific vigorous performances
HEART HEALTH	70 to 90% <b>140 – 180</b>	Aerobic fitness & performance capacity	Some muscle fatigue, heavy breathing, sweating	Everyone: Moderately long activity
	60 to 70% <b>120 - 140</b>	Basic endurance and fat burning	Light muscle exertion, easy breathing, light sweating	Everyone: Longer, more frequent activity
ACTIVE	50 to 60% <b>100 - 120</b>	Overall health, warm-up, and cool- down	Easy for breathing and muscles	Everyone: Active warm-up & recovery

Adapted from Polar Lessons for Life

**UPEN** TOOLS FOR LEARNING FITNESS RUNNING

### PERCEIVED EXERTION CARD

RPE Scale	Rate of Perceived Exertion
10	Max Effort Activity It feels almost impossible to keep going. I'm completely out of breath and can't talk. I can't keep this up for long.
9	Very Vigorous Activity It's really hard to maintain this intensity. I can barely breathe and can only speak a few words at one time.
7-8	Vigorous Activity This is almost uncomfortable. My breathing is very heavy, but can speak a full sentence.
4-6	Moderate Activity My breathing is heavy, but can hold a short conversation. I'm not uncomfortable, but I can feel the challenge in the activity.
2-3	<b>Light Activity</b> I can maintain this activity for hours. It's easy to breathe and carry on a conversation.
1	<b>Very Light Activity</b> I don't have to try hard at all, but I'm not watching TV or taking a nap.



Name:	Date:
<b>UPEN</b> TOOLS FOR LEARNIN	NG FITNESS RUNNING
	NOTES

	Fitness Ru	unnin	g Pers	onal Po	ortfolic	Day <sup>·</sup>	1		
Physiological	Perceived E								nis body
Response	is working during a bout of physical activity or exercise. Throughout your fitness journey, it will be important to consider your perceived exertion and compare it with heart-rate data that gives real-time information about exercise intensity. As you improve your levels of fitness, your perceived exertion during exercise will become more in line with your real-time heart rate. We will use this journal to begin tracking this alignment.								
	At the end of your RPE scor	-		•			zertion	Chart	to select
	1 2 Light Activ	3 vitv	<b>4</b>	<b>5</b> loderat	<b>6</b>	7	<mark>8</mark> √igorou	<b>9</b>	10 Max
Movement	Pace (noun) A or works, ofte	stea	dy and	consist	ent spe	ed at v	which a	persor	JJ
Skill Refinement	Running at an appropriate pace is a skill that is learned and refined through purposeful practice. In the activity Double Line Pursuit, we began to work with pacing as a skill. Answer the questions below, considering your experience in today's activity.								
	How would you describe a comfortable running pace?								
	What did you notice about your perceived exertion when you increased your running pace in order to catch the line ahead of you?								
	How is aerobio	capa	city rela	ted to ru	unning p	oace?			
Social and Emotional Learning	<b>Dynamic Warm-Up</b> (noun) Activity done at the beginning of a bout of exercise in which movement, momentum, and active muscular effort are used to stretch and prepare muscles for exercise.								
Leaning	Before we be dynamic warm	-	-	of Fitn	ess Ru	nning,	we will	particip	ate in a
	How would yo	u desc	cribe a s	afe and	approp	riate dy	/namic v	warm-u	p?

	Fitness Running Personal Portfolio Day 2				
Physiological	At the end of today's activity, use the Perceived Exertion Chart at the end of the portfolio to select your RPE score. Then circle your score below.				
Response	1 2 3 4 5 6 7 8 9 10				
	Light Activity Moderate Vigorous Max				
Movement	1600 meters is approximately 1 mile. Before running today's 1600-meter activity, make a time prediction. We'll compare that to your actual time				
Skill	and then think about how to improve your performance at the end of the Fitness Running module.				
Refinement	For your reference, the current 1-mile world record time is 3 minutes, 43 seconds (3:43.13). A person walking at a fast pace can complete a mile in 15 minutes. Your prediction should be somewhere in between these times.				
	Prediction: Date:				
	Actual Personal Best (PB) Time:				
	SMART Goal for Personal Best:				
	Over the next 5 lessons, we will be working in physical education class to improve your personal best. List 2 purposeful action items that you will commit to doing outside of class. You'll then track your commitment to these action items on the following pages.				
	1				
	2.				
	Did you consider your health-related fitness when selecting each item? Why did you choose these 2 action items?				
Social and	Social Support (noun) Help, encouragement, and/or comfort given				
Emotional	by a network of friends, family, and community members.				
Learning	What would you include on a list about your social-support network?				
	How can you apply what you've learned about fitness running and health- related fitness to act as a social support resource to friends and family?				

#### Fitness Running Personal Portfolio Day 2

Ν	2	n	ጉራ	٠.
1 1	a		10	- •

	Fitness Running Personal Portfolio Day 3
Physiological	Aerobic Capacity (noun) The body's ability to take in, transport,
Response	and use oxygen during vigorous physical activity.
Kesponse	List 3 facts that you know about aerobic capacity.
	How does fitness running affect aerobic capacity?
	How is fitness running related to muscular endurance?
	Punning balance and form is a regult of the relationship between your
Movement Skill	Running balance and form is a result of the relationship between your arms, legs, shoulders and core as they work in coordination. List words that help you describe each of the following parts of your running form.
	Posture:
Refinement	Arms:
	Shoulders:
	Hands:
	What did you notice about your running form that is really good?
	What did you notice that you will work to improve?
Social and Emotional	<b>Positive Language</b> ( <i>noun</i> ) Verbal communication choices that use an optimistic tone and focus on what is good or can be improved.
Learning	List 5 words that provide examples of positive language.
	How can you apply positive language to your personal self-talk related to your fitness running performance?
	Using positive language, describe your progress toward your SMART goal for a 1-mile personal best.

	Fitness Running Pers	sonal Portfolio	o Day 4		
Physiological			neart beats per minute that's		
Response	chosen in order to reach a level of exercise intensity required to gain specific fitness benefits.				
	There are 3 main physiological benefits to consider when choosing a target heart rate zone during a workout: general body health, heart health, and max power performance. All people require general body health and heart health to maintain healthy levels of fitness. Those interested in maximizing athletic performance will benefit from bouts of exercise working at max power performance levels.				
	As a fitness runner, what b	enefits are you ı	most interested in? (circle one)		
	General Body Health	Heart Health	Max Power Performance		
Movement	Heart Rate Zone (noun) A	•	•		
Skill	because specific health t exercise intensity within t	penefits are as	ximum heart rate, identified sociated with sustained		
Refinement	Most high school students have an approximate max heart rate of 200 beats per minute (200 BPM Max HR). Based on that number, the following heart rate zones have been identified.				
	Max Performance	180–200 BPM	(90–100% Max)		
	Heart Health	120–180 BPM	(60–90% Max)		
	General Body Health	100–120 BBM	(50–60% Max)		
	Based on the zone chart at activity.	bove, list the targ	get zone for each type of		
	Warm-Up / Cool-Down:				
	Endurance Training:				
	Speed / Power Training:				
Social and Emotional	<b>Perseverance</b> ( <i>noun</i> ) Co despite difficulties, failure		o do or achieve something		
Learning	Based on your past experie mean to you? Elaborate on				

	Fitness Running Pers	sonal Portfolio Day 5			
Physiological	Target Heart Rate Zones	S			
Response	Max Performance	180–200 BPM (90–100% Max)			
-	Heart Health	120–180 BPM (60–90% Max)			
	General Body Health	100–120 BBM (50–60% Max)			
	heart rate within the heart h	ur goals was to adjust pacing to maintain a nealth zone. In the space below, list as many fits of training in the heart health zone as you			
Movement	Fitness Running Goal Ch	neck-in			
Skill	Look back at day 2 of this preminder of your goal.	portfolio and fill in the information below as a			
Refinement	Actual Personal Best (PB)	Time:			
	Goal for Personal Best:				
	Purposeful action items: List 2 actions that you will commit to doing outside of class. You'll then track your commitment to these action items on the following pages.				
	1.				
	Did you consider your heal Why did you choose these	th-related fitness when selecting each item? 2 action items?			
Social and Emotional Learning	zone. One of those benefits	nefits to regular activity in the heart health s is stress reduction. Physical activity boosts ental health and helps to flush out chemicals			
	How does fitness running a	affect your overall mood?			
	What do you notice about t participate in fitness runnin	he way you communicate with others after you g activities?			

	Fitness Running Personal Portfolio Day 6
Physiological Response	<ul> <li>A main source of energy for fitness runners is carbohydrates. Your body works to supply carbohydrates (glycogen) to fuel aerobic activity using aerobic glycolysis. One question that many runners have is, "Where can I get carbs before a run?" Many nutrition questions are not always cut and dry. However, here are 2 tips to help you make healthful choices.</li> <li>1) Choose natural sources of carbohydrates, like fruits and vegetables. You get the sugar/carbs along with beneficial vitamins, minerals, and fiber. Sport drinks full of carbs don't give you the same benefit — even if they're "fortified" with nutrients.</li> <li>2) Fruit that's nice and juicy is a great pre-exercise snack. The juice from the fruit will help you hydrate before a run (although it's also very important to drink plenty of water). Plus, fruit is easy for your body to digest for quick and comfortable pre-workout fuel.</li> <li>List 2 types of fruit that you would eat to help you fuel up before a run.</li> </ul>
Movement Skill Refinement	<ul> <li>Recovery Heart Rate (noun) A measure of the heart's ability to return to a normal ambient heart rate after you stop exercising, usually expressed as an interval of time.</li> <li>Because high school students are still experiencing growth and development, their recovery heart rate is affected my many factors. As a person gets older, recovery heart rate can be a good indicator of her/his fitness level. Shorter recovery rates indicate better fitness.</li> <li>There are 2 important ways you can help your heart safely recovery after exercise: <ol> <li>Mindful breathing. Take 4–8 seconds to take a slow, controlled breath in. When your lungs are full, hold the air for 2–3 seconds and then slowly exhale. Repeat this pattern for 1–2 minutes.</li> <li>Don't stop moving. It's important to walk or continue with moderate physical activity directly following activity that is vigorous and pushes your heart rate into the upper range of the heart health zone. Your heart gets help from your contracting muscles in pushing blood throughout your body. That's one reason why a cool-down walk or activity is an important part of your fitness running routine.</li> </ol> </li> <li>How can you apply what you know about recovery heart rate to your</li> </ul>
	physical activity routine outside of physical education class?
Social and Emotional Learning	<b>Leadership</b> ( <i>noun</i> ) The effective use of people skills to organize and motivate others to work cooperatively toward a common goal. How is leadership applied in relation to health-related fitness?

	Fitness Running Perso	onal Portfolio Day 7			
Physiological	What does physiological response mean?				
Response					
	How would you summarize your body's physiological response to fitness running? How is fitness running related to long-term physiological responses?				
Movement	Have you moved to improv	/e?			
	Check the appropriate respo	nse based on your pers	onal running form.		
<b>Skill</b> Refinement	Form Skill Component	Stayed the Same	IMPROVED		
Rennement	Posture				
	Arms				
	Shoulders				
	Hands				
	What about your running form has improved the most? What do you want to continue to improve?				
Social and Emotional Learning	Have you taken the time to introduce a friend or family member to the things that you've learned in our fitness running lessons?				
	Do you believe that your introduction was beneficial to your friend or family member? Why or why not?				
	Create a short list of ways you can encourage your friends and family members to be more physically active.				

Ν	а	n	าค	
1 1	a		IC	

	Fitness Running Personal Portfolio Day 8							
Physiological	Perceived Exertion (noun) How hard an individual feels her/his body							
Response	is working during a bout of physical activity or exercise.							
	Look on day 2 of this portfolio. What was your perceived exertion after your 1600M run?					after your		
			Baselin	ie Perce	vived E	kertion		
	For today's 1600M r	un, circle	e your s	core be	low.			
	1 2 3	4	5	6	7	8	9	10
	Light Activity	N	loderat	е	V	/igorou	S	Max
	Important note: Today's 1600M run shouldn't necessary feel any different with respect to your exertion if you worked hard to improve your time and set a new personal best.							
Movement	List the information f	rom day	2 of thi	is portfo	lio.			
Skill	1600M Personal Bes	st (PB) 1	-ime:				(Da	ay 2)
Refinement	SMART Goal for Per	sonal B	est:				(Se	et Day 2)
	Today's Prediction: Date:							
	Today's 1600M Time:							
	Did you set a new Pl	3 time?	(circle c	one)	YES	NO		
	Did you meet or bea						NO	
Social and Emotional Learning	It's time for reflection. If you set a new personal best time and/or hit your SMART goal PB time, it's time to celebrate! Your success is due to your hard work and commitment to personal health and fitness. Regular physical activity and healthy nutrition choices helped you be your best.							
	If you didn't reach your goals, it's important to remember that personal fitness is a journey that will last your entire life. You gained knowledge and experience throughout this fitness running module that will help you build a lifetime of healthy living.							
	How would you describe your fitness running experience?							
	How will you apply w	hat you	learneo	d outside	e of phy	vsical eo	ducatio	n class?

	Fitness Running Pe	rsonal Portfolio	o Day 9		
Physiological	During today's run, pace yourself to maintain the heart health target heart rate zone. Your average beats per minute (BPM) should be somewhere				
Response	between 120 and 180.				
	Max Performance	180–200 BPM (9	0–100% Ma	x)	
	Heart Health	120–180 BPM	l (60–90%	Max)	
	General Body Health	100–120 BBM (5	0–60% Max)		
		aut vata.			
	Record your average he For today's 3K run, circle				
		5 6		3 9	10
	Light Activity	Moderate	Vigo		Max
	Based on your 1600M P	R time make a 2	K prodictic		to ask
Movement	yourself, "Can I maintain t	•			
Skill	Prediction: Date:				
Refinement	Actual Personal Best (PB) Time:			_	
	SMART Goal for Personal Best: Have you moved to improve? Check the appropriate responses.				
					3.
	Form Skill Component     Stayed the Same     IMPROVED       V     V			/ED	
	Arms				
	Shoulders				
	Hands				
Social and Emotional Learning	This module was designed you run is not the main pu that you can design a safe you reach your long-term	rpose of fitness ru activity program	unning; wha that you en	it's importa	int is
	Here are questions to help (Write your full answers of		itness runn	ing experie	ences.
	<ul> <li>Who can I ask to h fitness running even</li> </ul>			-	in
	<ul> <li>Where can I contir physical education</li> </ul>		fitness run	ning outsid	e of
	Which friends or far running experience	-	ght particip	ate in fitne	SS

Write your complete answers to the final reflection questions below.





HOLISTIC DUAL PERFORMANCE RUBRIC

HIGH SCHOOL

#### GRADE: \_\_\_\_\_

#### \_\_\_\_\_ CLASS: \_\_\_\_\_

	Skill	Personal & Social Responsibility (PSR)
Proficient <b>4</b>	Runs with mature form. Knows and follows skill cues for posture as well as arm and leg movement. Sets running pace to maintain heart rate within the target zone. Demonstrates an understanding of perceived exertion.	Conducts herself/himself safely and with consideration for others. Sets challenging goals and works to reach those goals.
Competent 3	Is able to run with mature form. Knows and follows skill cues for posture as well as arm and leg movement with fewer than 3 errors per lesson. Adjusts running pace to maintain heart rate within the target zone. Demonstrates an understanding of perceived exertion.	Conducts herself/himself safely without disrupting the learning environment. Sets realistic goals and works toward improvement.
Lacks Competence <b>2</b>	Runs with frequent errors in form. Has difficulty adjusting pace to maintain target heart rate. Has difficulty understanding perceived exertion.	Occasionally creates unsafe situations for self and others. Does not set realistic goals and lacks motivation to work to improve.
Well Below Competence <b>1</b>	Displays unsatisfactory effort toward skill development.	Often breaks safety rules and disrupts learning for others. Does not participate in goal-setting activities.

Student Name	Skill	PSR	Comments
1.			
2.			
3.			
4.			
4. 5.			
6.			
7.			
8.			
9.			
10.			
11.			
12.			
13.			
14.			
15.			
16.			
17.			
18.			
19.			
20.			
21.			
22.			
23.			
24.			

**UPEN** TOOLS FOR LEARNING FITNESS RUNNING

#### ACADEMIC LANGUAGE QUIZ

### A proposed strategy or course of action to achieve a specific goal.



- a. Action Plan
- b. SMART Goal
- c. Journal Page
- d. Race Course

A series of moderate exercises, done after intense activity, which allows the body to gradually return to a resting or near-resting state.



- a. Warm-Up
  - b. Heart Health Zone
  - c. Cool-Down
  - d. Max Performance

# Something that presents difficulty and requires effort to master or achieve.

- a. Fixed Mindset
- b. Challenge
- c. Obstacle
- d. Trap

## Wearable technology that measures real-time heart beats per minute.

- a. Smart Watch
  - b. Activity Tracker
  - c. Heart Rate Monitor
  - d. Heart Rate Zone

An evaluation of the state, quality, or ability of a person or



### thing.

- a. Class Target
- b. Journal Page
- c. Pop Quiz
- d. Assessment

Often measured as 4 times around a standard outdoor track and equal to approximately 1 mile.

- a. 400M b. 800M
- c. 1200M
- d. 1600M

- The effective use of people skills to organize and motivate others to work cooperatively toward a common goal.
  - a. Social Responsibility
  - b. Leadership
  - c. Etiquette
  - d. Encouragement

An automatic reaction of the body / body systems in response to an event or stimulus.

- a. Physiological Response
- b. Heart Rate
- c. Stress Response
- d. Respiration Rate





Move to improve: Think and work toward skill refinement. Move to Improve Self-Analysis

Student Name: \_\_\_\_\_

Name of Activity/Learning Task: \_\_\_\_\_

List two ways you can focus on your body's movement in space to improve performance. Provide specific examples.

1. \_\_\_\_\_ 2. \_\_\_\_\_

List two ways you can focus on form to improve performance. Provide specific examples.

1. 2. \_\_\_\_\_

List two ways you can focus on effort (time, force, flow) to improve performance. Provide specific examples. *Note: Effort from a personal responsibility perspective is important for improvement, but it is a different concept.* 

PEN TOOLS FOR LEARNING FITNESS RUNNING

#### SELF-EFFICACY AND SOCIAL SUPPORT INVENTORY

Name:

Date:

SI

Directions: Select Yes or No for the first 8 items, then write a short response for the final 2 items.

	YES	NO
I think I can ask an adult (teacher or family member) to help me find opportunities to continue fitness running.		
I think I can ask a friend or family member to go for a run with me.		
I think I have the skills I need to continue fitness running outside of physical education class.		
I think I have the knowledge I need to improve my fitness running performance outside of physical education class.		
I think I know where to find resources to learn more about fitness running.		
I think I will participate in a fitness running event in the future if the opportunity is available.		
I think I will feel comfortable participating in a fitness running event with my peers outside of physical education class.		
I think activities like fitness running can help me stay active and healthy in the future.		

If you could choose between fitness running and other physical activity options, would you choose running? Why or why not?

Did you enjoy the challenges that you faced while learning fitness running skills and concepts? Why or why not?



TOOLS FOR LEARNING

١E



Teaching Dates of Module:	School Year:			
General Comments / Notes for Planning Next Year's Module				
✓ Comment 1				
✓ Comment 2				
✓ Comment 3				
Self-Reflection Across Danie	Ison's Four Domains of Teaching			
	nning & Preparation			
1a: Demonstrating Knowledge of Content/ Pedagogy	1d: Demonstrating Knowledge of Resources			
1b: Demonstrating Knowledge of Students	1e: Designing Coherent Instruction			
1c: Selecting Instructional Outcomes	1f: Designing Student Assessments			
✓ Reflection 1				
✓ Reflection 2				
✓ Reflection 3…				
Domain 2: Clas	sroom Environment			
2a: Evidence of Respect and Rapport	2d: Managing Student Behavior			
2b: Establishing a Culture for Learning	2e: Organizing Physical Space			
2c: Managing Classroom Procedures				
✓ Reflection 1				
✓ Reflection 2				
✓ Reflection 3…				
Domain	3: Instruction			
3a: Communicating with Students	3d: Using Assessment in Instruction			
3b: Using Questioning and Discussion Techniques	3e: Demonstrating Flexibility and Responsiveness			
3c: Engaging Students in Learning				
✓ Reflection 1				
✓ Reflection 2				
✓ Reflection 3…				
Domain 4: Professional Responsibilities				
4a: Reflecting on Teaching	4d: Participating in a Professional Community			
4b: Maintaining Accurate Records	4e: Growing and Developing Professionally			
4c: Communicating with Families	4f: Showing Professionalism			
✓ Reflection 1				
✓ Reflection 2				
✓ Reflection 3…				
Self-Rating with Rationale				
Choose One:				
Innovative (4); Proficient (3); Basic (2); Unsatisfactory (1)				