

Grade 4 - HP-3 Physical Health Disease Prevention/ Health Promotion Virginia 2020 SOLs

Grade 4 Sample Lesson Plan: You Are What You Eat

Objectives/Goals

- The student will be able to
 - explain significance of the MyPlate food guide and the reasons it is used now versus the older methods like the pyramid
 - classify foods and beverages as part of nutrient-rich diet or moderation foods
 - o identify personal diet choices and how they may impact growth

Materials

- You Are What You Eat Slides/Presentation
- You Are What You Eat Notes
- Coloring supplies
- White paper for project

Procedure

Step 1

- Give each student a copy of the "You Are What You Eat Notes" and have them complete the notes throughout the slide presentation.
- Ask them what a "food guide" is and/or what it's used for?

Step 2

- Slide 2 and 3 Individually or in small groups have students write the year on the line they think the food guide was introduced/used.
- Tell them to make educated guesses on the way it looks including images and if they think it was improved from older years to present day.

Health Smart Virginia Sample Lesson Plan

Step 3

- Slide 4 and Slide 5 Have them either write the food groups in color or color the edges of each shape to help remember the present-day food guide MyPlate.
- Ask students "Why did they change this to a plate instead of the food guides they used in the past?" A plate shows what you eat off of and better represents portion size. Basically, it's easier to understand because we eat off a plate every day.

Step 4

- Slide 6 Before discussing each group specifically ask students what makes a fruit a fruit and a vegetable a vegetable?
- Simply discuss that a fruit has seeds and vegetables don't, however some foods are classified as both at times based on taste (tomatoes, cucumbers).

Step 5

- Slide 7, Slide 8, Slide 9, Slide 10 and Slide 11 Have the students list at least five foods in each group and write one way they know it's a healthier option within the group.
 - Fruit strawberry, banana, orange, kiwi, grapefruit
 - Healthier bitter taste, less sweet
 - Vegetable lettuce, broccoli, mushroom, spinach, onion
 - Healthier green, especially dark green
 - Grain pasta, cracker, whole grain bread, taco shell, rice
 - Healthier WHOLE or darker brown
 - Protein chicken, steak, soy, eggs, crab
 - Healthier whiter in color
 - O Dairy milk, mozzarella, yogurt, ice cream, cheddar cheese

Step 6

- Slide 12 You Are What You Eat project explain that if they morphed into what they ate, what would they look like?
- They will first list 6 of their favorite foods (to keep it simple suggest avoiding combination foods; or point out pepperoni pizza is great, but falls into several food groups so be aware)
- They will then list the food group(s) that each of their favorite foods is a part of
- Using the slide ask students "Is this a well-balanced diet?" No, it's all grains. Point out that they may have a You Are What You Eat food person that is heavy in one food group and that's ok.
- Slide 13 explains the assignment in greater detail.
- After they draw a rough draft of their favorite foods, they should

Health Smart Virginia Sample Lesson Plan

- complete this on a final copy piece of white paper.
- They should draw all 6 foods with color, label them, and place the food group(s) they are a part of in parenthesis. Finally, somewhere on the front of the paper they should explain in a few sentences if their food human represents a well-balanced diet and why.

References

- Bronson, M.H. (2007). Glencoe Teen Health Course 1
- Stacy Adams, Shaler Area Elementary School

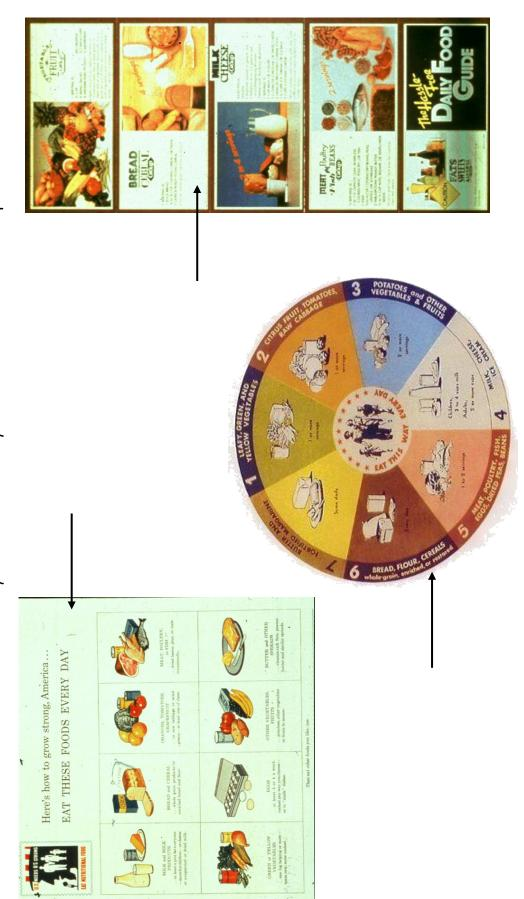
Handout

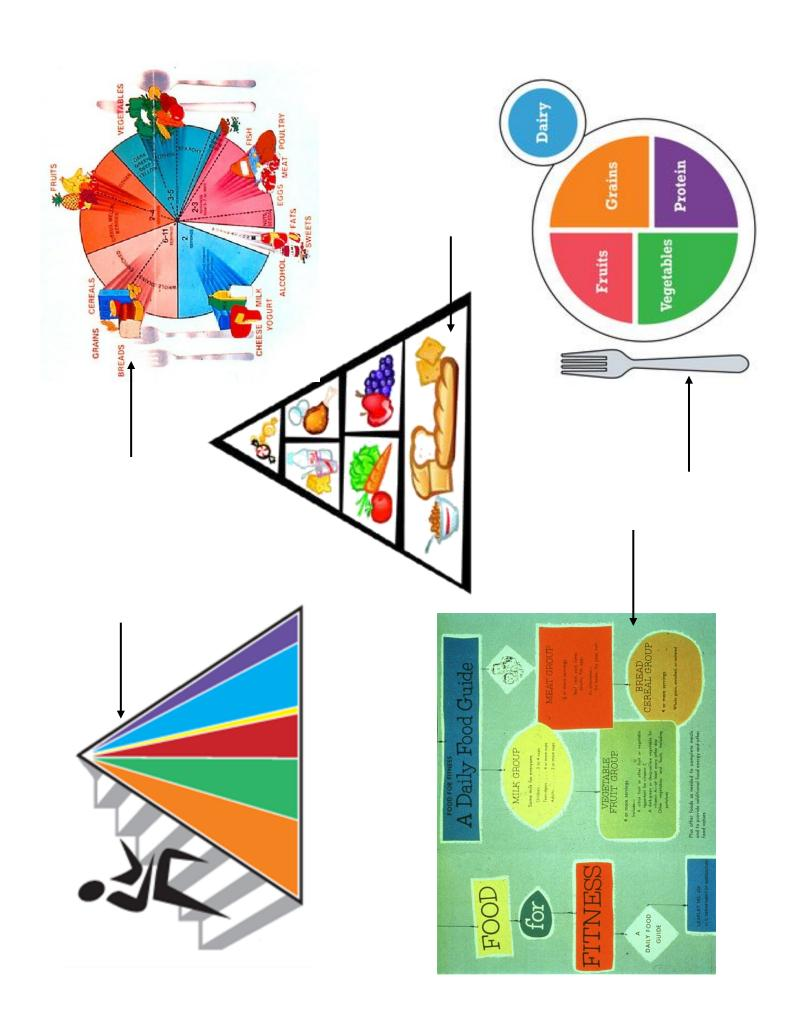
The next page includes a handout for the lesson. The handout is designed for print use only.

LESSON: MyPlate, You Are What You Eat

2011 FOOD GUIDE THROUGH THE VEARS 1956 1970 1979 1984 1992 2005 1940


DIRECTIONS: Write the year on the line when you think it was introduced to the public.







MYPLATE

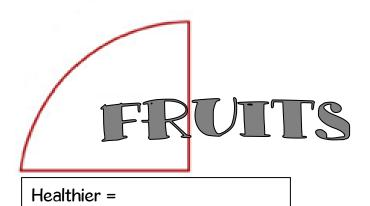


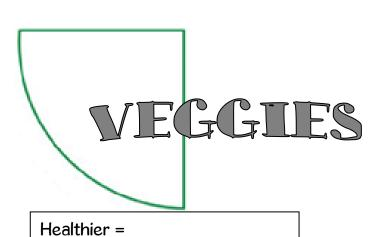
MyPlate illustrates the food groups that are building blocks for a healthy diet.

Why did they change this to a plate instead of the images they used in the past?



DIRECTIONS: Next to the MyPlate group, list AT LEAST 6 foods that belong in each category. Next to the word "healthier" write one way you can determine that food is better for you than the others within the same category.







Healthier =





Healthier =



YOU ARE WHAT YOU EAT

DIRECTIONS: Have you heard of the saying "You Are What You Eat"? If you looked just like what you ate, how would you look? To find out, make a list of your favorite foods. List AT LEAST 6 foods! Next to each food also write the food group category it is a part of. On a piece of scrap paper draw a rough draft showing your body made from these foods.

6 FAVORITE FOODS:	FOOD GROUP CATEGORY:
1	 1
2	 2
3	 3
4	 4
5	 5
6	 6