Grade 6-SE-2 Mental Wellness/ Social Emotional Skills 2020 Virginia SOLs



### **Grade 6 Sample Lesson Plan: Compliment a Character**

### **SOLs**

• Identify personal characteristics that can contribute to happiness for self and others (e.g. self-discipline, positive self-image, independence, acceptance of others, concern for needs of individuals with disabilities, honesty, respect for self and others, avoidance of self-harming behaviors).

### **Objectives/Goals**

- The student will be able to
  - o identify characteristics that promote positive self-esteem and worth
  - analyze qualities that individuals have and how those qualities can help or hinder success

### **Materials**

- Compliment a Character Slides/Presentation
- Compliment a Character Worksheet
- Compliment a Character Cards
- Glue Sticks

### **Procedure**

- As the students enter the room have Slide 1 up of he Compliment a Character Slides/Presentation
- Have them journal or turn and talk about the two questions:
- What are compliments?
- How can you tell it's a compliment?
- Slide 2 Have the students share aloud what they think a compliment is and how they can tell it is one.
- Tell them there are 3 specific things compliments are:
  - o True
  - Specific
  - Positive
- Ask them if they agree or disagree with these three attributes.
- Slide 3 Explain in greater detail what it means that compliments are true, specific, and positive.

### Health Smart Virginia Sample Lesson Plan

- Slide 4 Ask them "What does it feel like when you get a compliment?"
- Reveal some of the possible answers they may provide.
- Slide 5 Have the students turn and talk about what it means to "Graciously accept it [compliment]."
- Ask why it's important to accept a compliment.
- Give each student a copy of the Compliment a Character Cards and the Compliment a Character Worksheet.
- Explain that they will choose 5 characters from the cards. Emphasize they should know the character well. They need to know about who they are and how they act in situations to complete this activity.
- On the worksheet go over the example of Elsa already completed.
- Note that the compliment written about Elsa is true, specific, and positive.
- There are several correct answers for each character but encourage them to focus on a very specific quality that character has over others.
- They should not list the same vague quality for each character they choose.

### References

- Bronson, M.H. (2007). Glencoe Teen Health Course 1
- <a href="https://www.learningtogive.org/units/we-can-all-do-our-share/compliments">https://www.learningtogive.org/units/we-can-all-do-our-share/compliments</a>
- Stacy Adams, Shaler Area Elementary School

### Handout

The next page includes a handout for the lesson. The handout is designed for print use only.

## COMPLIMENT A CHARACTER NAME:\_\_\_\_\_

Directions: Choose 5 character cards and paste them in the squares in the left column. In the right column, write a compliment you would tell each character about who they are. Remember be TRUE, SPECIFIC, and POSITIVE.

Here's an example:

**ELSA** 

IT'S NICE THAT ELSA		
REALLY CARES ABOUT HER		
FAMILY AND PUTS THEM		
FIRST BEFORE HER OWN NEEDS.		

-
_



# MICKEY MOUSE





STITCH












## LIGHTNING MCQUEEN







**KEVIN**THE MINION



SIMBA



